STEEL MARKET UPDATE

part of the IRI Group

SMU Flat Rolled Market Trends Analysis Responses from our May 23-25, 2022 Market Survey

Steel Market Update Team



SMU Newsletter developed for active buyers & sellers of flat rolled steel. **Prices – Momentum – Trends – Analysis – with a guarantee** For more information visit <u>www.SteelMarketUpdate.com</u>

STEEL MARKET UPDATE

SMU Flat Rolled Market Trends Analysis

STEEL MARKET UPDATE



Steel 101 Workshop, Severstal Dearborn 2012

Our goal is to provide quality information to the flat rolled steel industry.

We invite over 600 companies to participate in our surveys.

All responses are kept confidential and are never attributed to the individual or company responding.

To become a data provider, contact Brett@SteelMarketUpdate.com

Upcoming Events

STEEL MARKET UPDATI	
part of the CRU Grou	ıp

Date	Event	Status	Venue
July 12-13	SMU Advanced Steel Hedging Workshop	Virtual	Online
July 19-20	SMU Steel 101 Workshop	Virtual	Online
August 22-24	SMU Steel Summit Conference	Live	Georgia International Convention Center, Atlanta, Georgia

If you would like more information about any of our workshops, you may visit <u>SteelMarketUpdate.com/Events</u> or e-mail our team at <u>Events@SteelMarketUpdate.com</u>

STEEL MARKET UPDATE part of the CC Group

Don't just read our data, see your company's experience reflected in it.

Contact Brett@SteelMarketUpdate.com for participation information.

Survey Participants



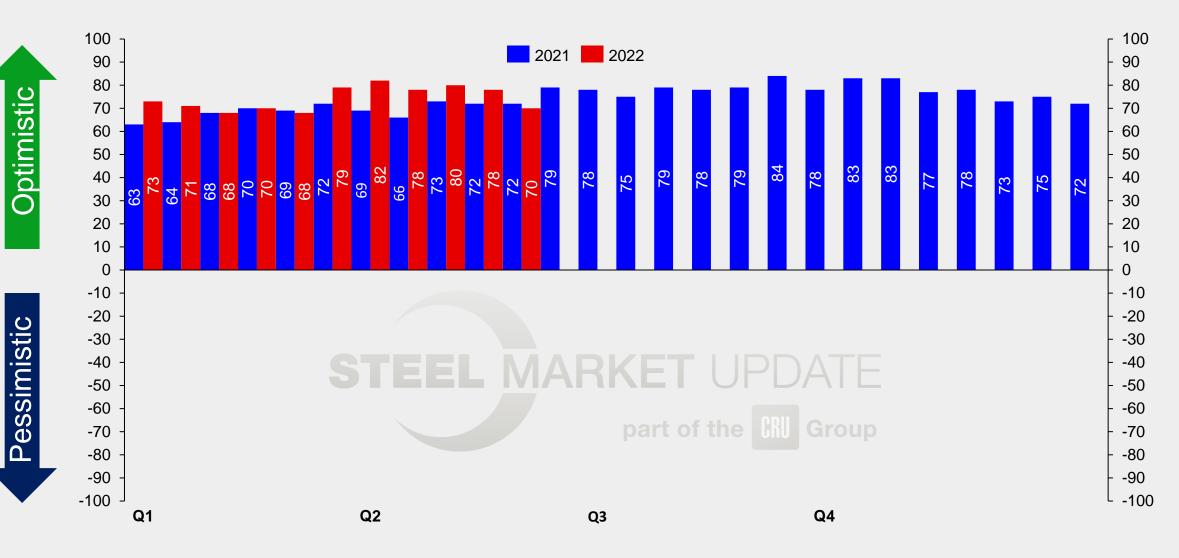
Our survey is by invitation only- Over 600 companies, mostly in the manufacturing or distribution industries, are asked to participate. Here are the percentages of participation in this week's survey by market sector.



SMU Steel Buyers Sentiment Index

Down 8 points to +70

STEEL MARKET UPDATE



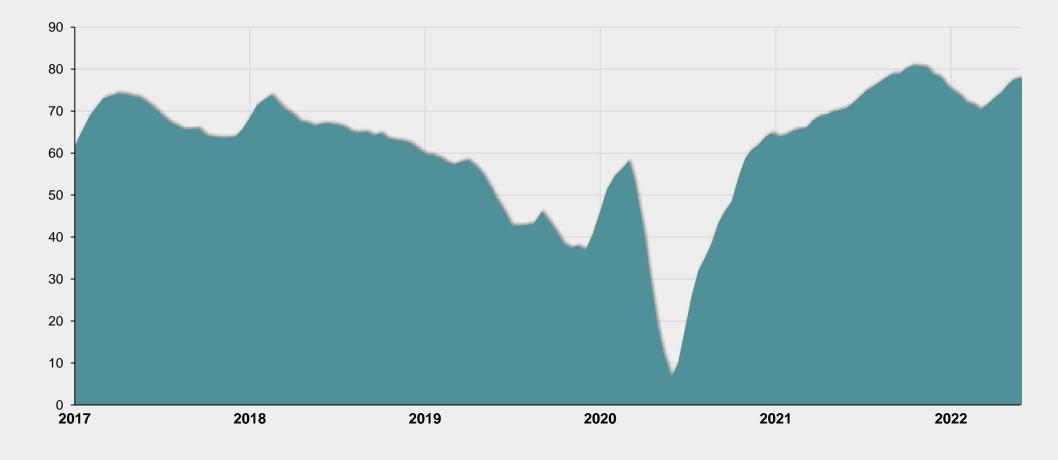
SMU Steel Buyers Sentiment Index 3MMA

Three Month Moving Average at +77.83

STEEL MARKET UPDATE

SMU Steel Buyers Sentiment Index

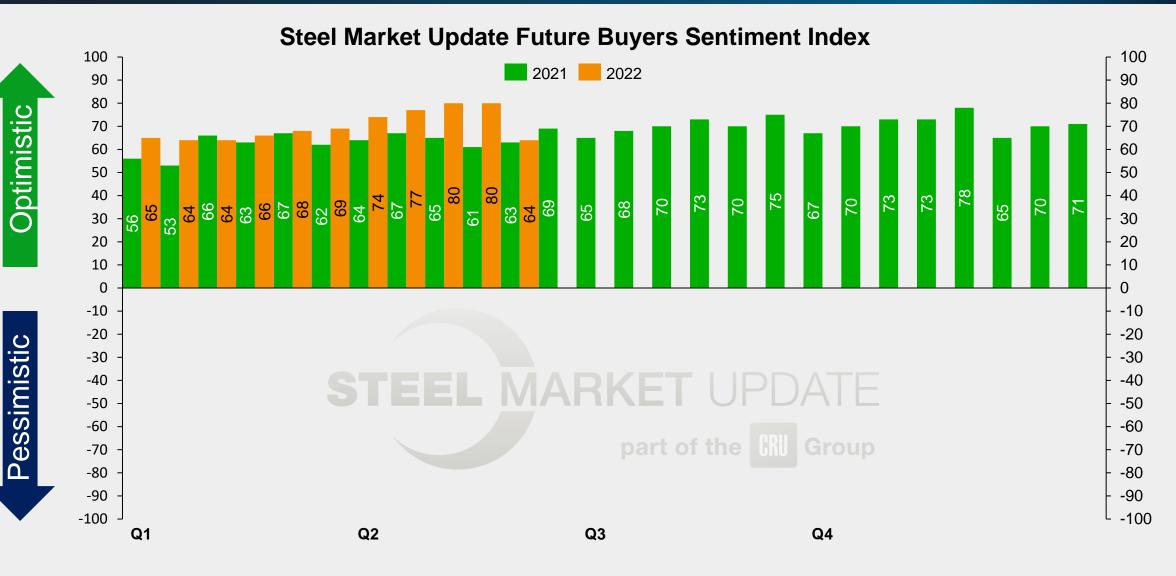
3MMA - January 2017 through May 26, 2022



SMU Steel Buyers Future Sentiment Index

Down 16 points to +64

STEEL MARKET UPDATE



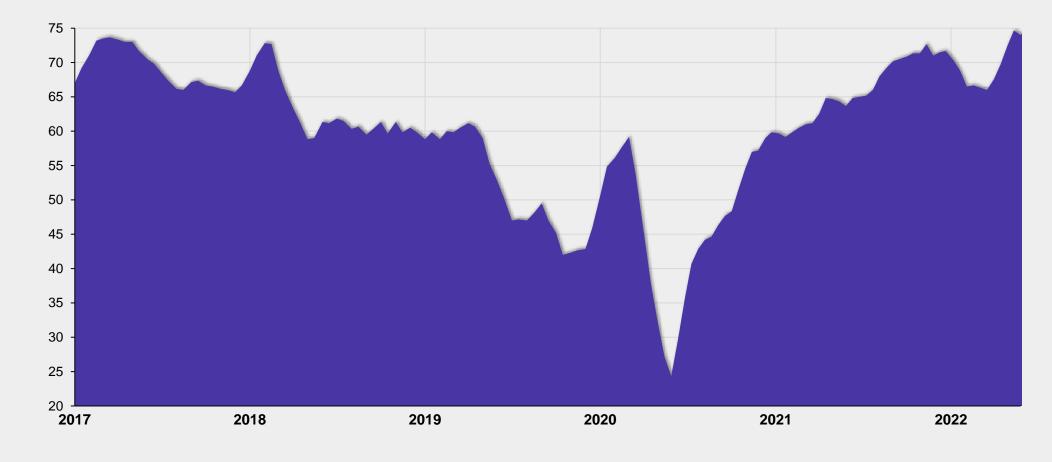
SMU Steel Buyers Future Sentiment Index 3MMA

Three Month Moving Average at +74.00



SMU Steel Buyers Future Sentiment Index

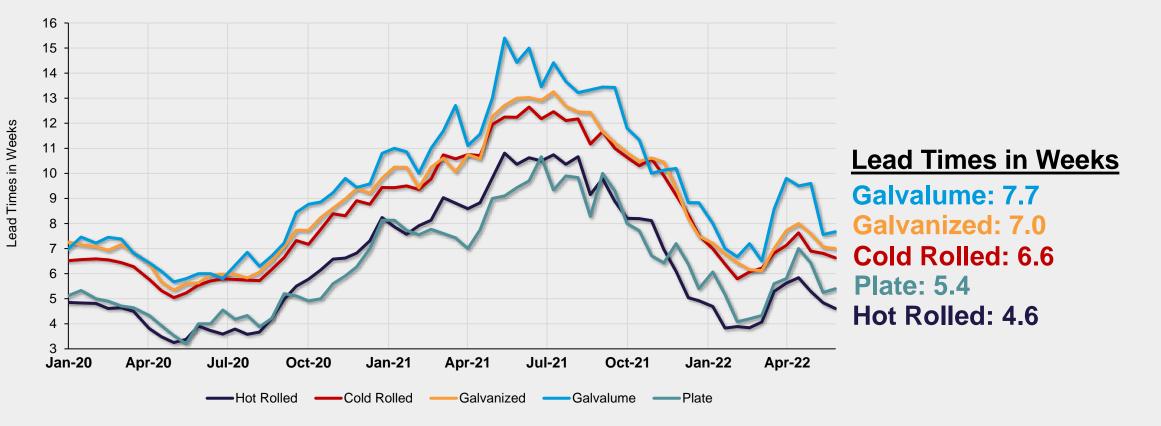
3MMA - January 2017 through May 26, 2022



Steel Mill Lead Times by Product

SMU Lead Times Comparison

January 2020 through May 26, 2022

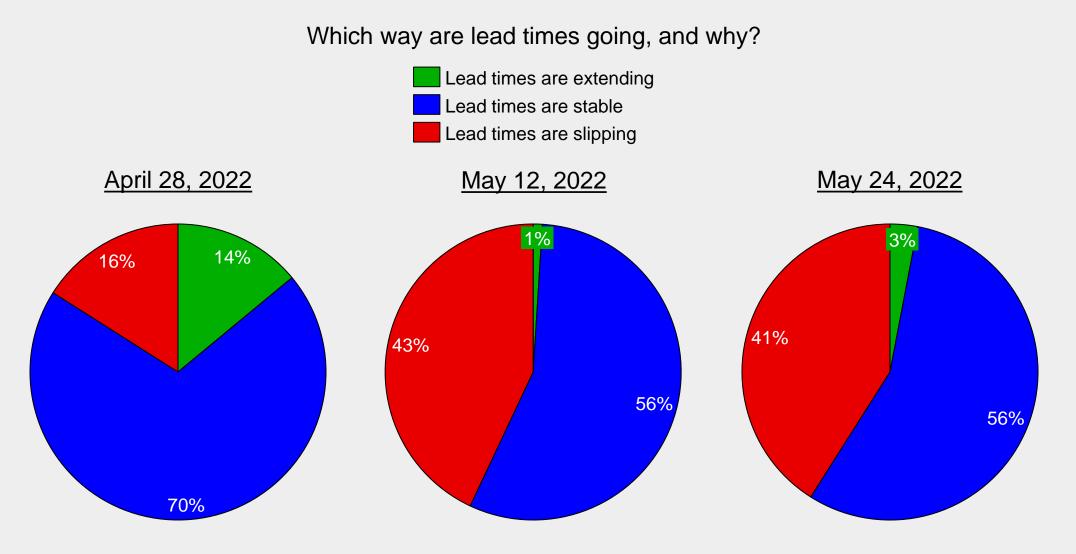


© Steel Market Update 2022

STEEL MARKET UPDATE

Steel Mill Lead Times

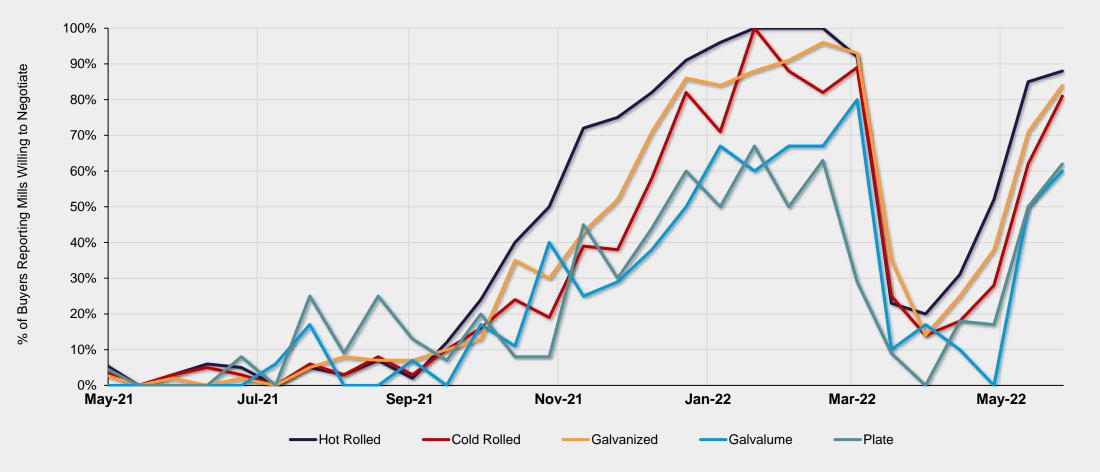




Steel Mill Negotiations

SMU Price Negotiations on New Steel Orders

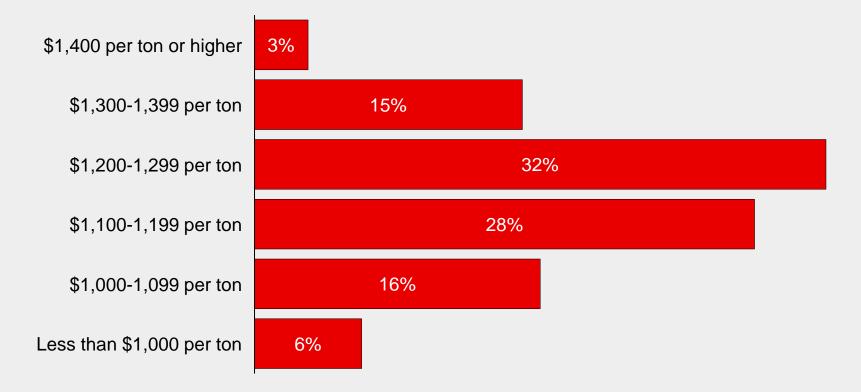
January 2021 through May 26, 2022



Q2 2022 HRC Prices

STEEL MARKET UPDATE

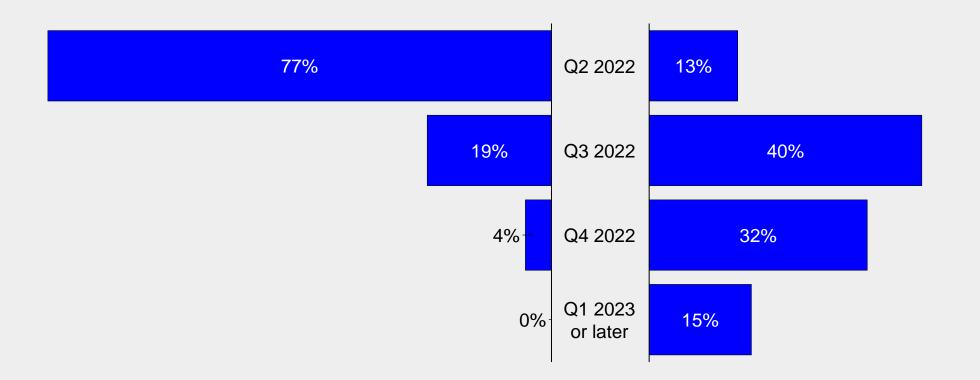
Hot rolled coil prices averaged \$1,350* per ton last week. Where do you think HRC prices will be at the end of Q2 2022?



* As of Monday, May 23, 2022; the latest SMU HR average is \$1,290 per ton

HRC Price Inflection Point

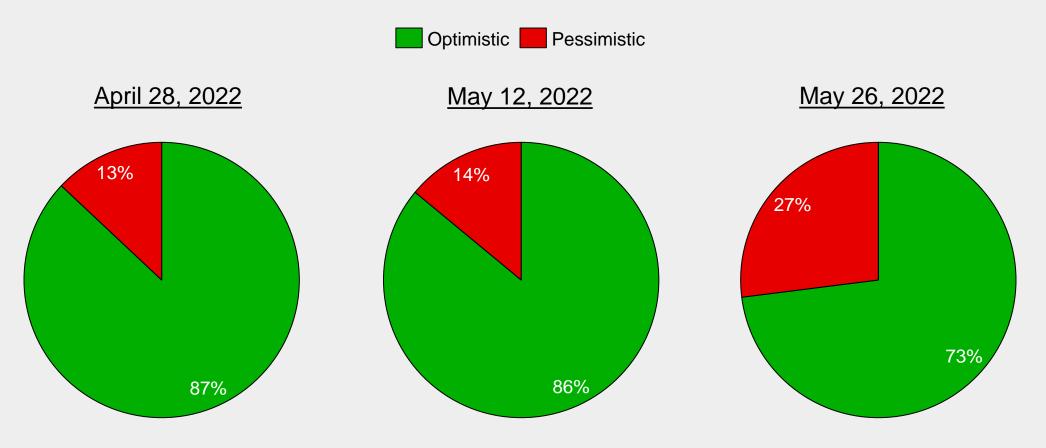
May 12, 2022 - When do you think HRC prices will peak? May 26, 2022 - When do you think HRC prices will bottom out?



Q2 2022 Outlook

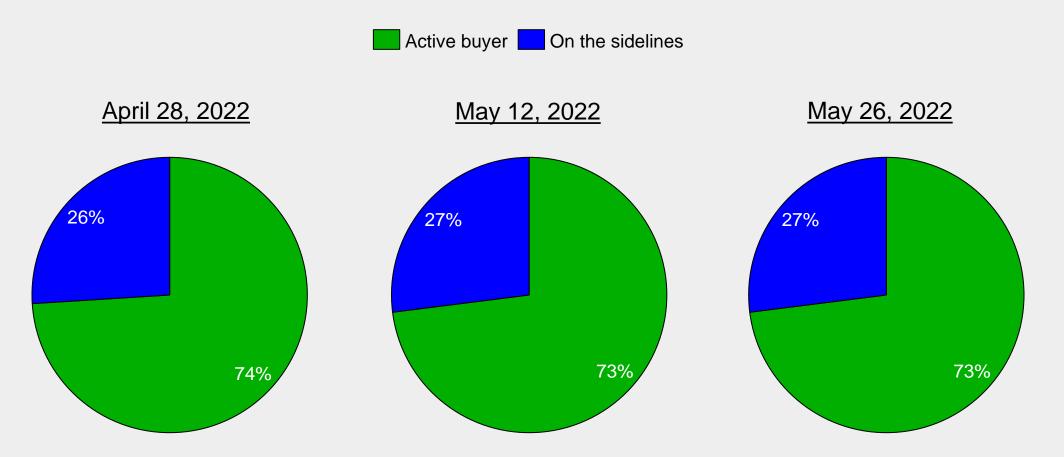


Would you describe yourself as optimistic or pessimistic about your prospects in the second quarter of 2022?



Staying on the Sidelines?

Are you an active buyer or staying on the sidelines?



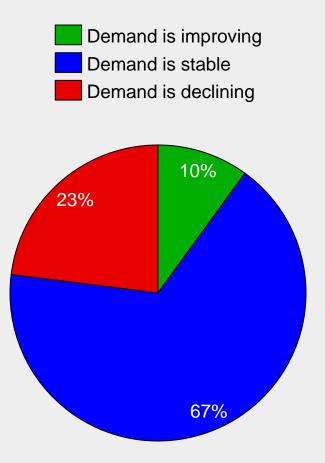
© Steel Market Update 2022

STEEL MARKET UPDATE

Overall Demand

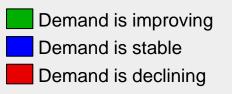


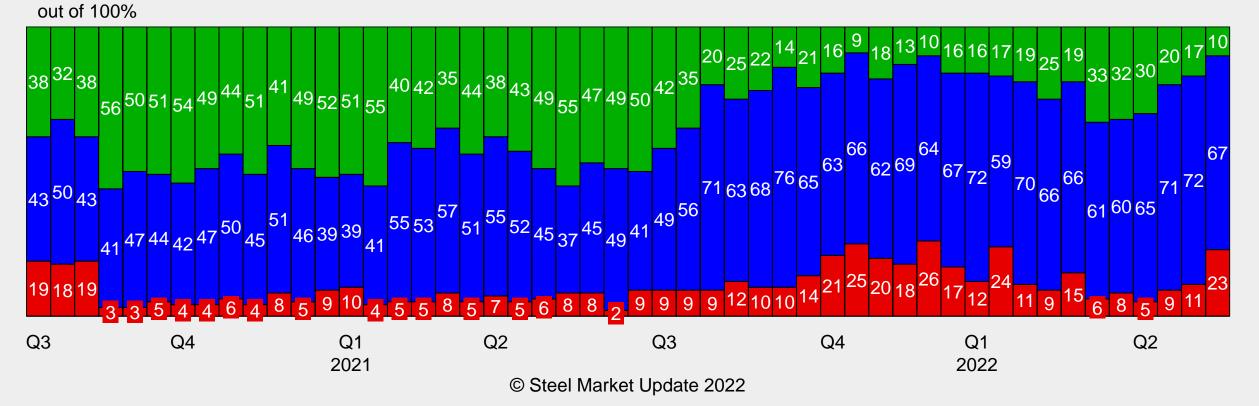
How are you seeing demand for your products?



Overall Demand History

How are you seeing demand for your products?



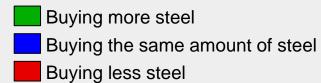


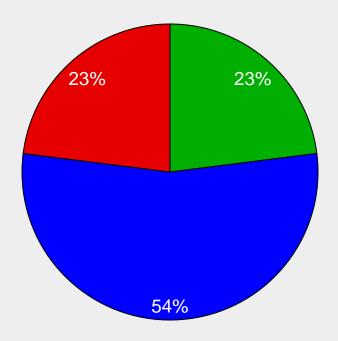
1

Manufacturer Purchases



Manufacturers- Compared to this time last year – is your company buying more, less or the same amount of flat rolled steel as one year ago?





History of Manufacturer Purchases



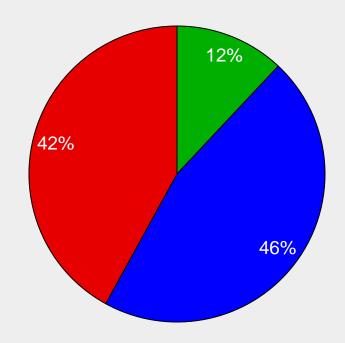
Manufacturers- Compared to this time last year – is your company buying more, less or the same amount of flat rolled steel as one year ago? Buying more steel Buying the same amount of steel **Buying less steel** out of 100% 15 ¹⁸2423242222 20 30²¹27₂₉ 25 27 38 ³⁴ 38 40 ³⁴ 36 40 35 36 35 46 46 57 64 S 40 43 48 52₅₆₆₁525252₅₇4854₅₈ 41 53 30 25 30 2931 67 35 ³³ 39 40 46 72 50 40 58 30 68⁵⁴ 31 <mark>37 ₃₄ 27 38</mark> 36 40 2935 33 4060 24 52 67 40 28 22 23 30 26 33 <mark>35</mark> 32 24 31 21 51 50 ⁵⁶ 52 3224 56 41 44 37 38 32 21 21 55 -33282014 41 ³¹ 29 28 ³³ 28 22 24 ³⁵ 11 12 ^{20 22} 16 15 13 16 19 ²⁸ . 2519 15^{21²⁴21}13¹⁹²⁰ 25 24 Q3 Q4 Q2 Q3 Q4 Q1 Q2 Q1 2021 2022

Service Center Releases



Service Centers- How do you see your customers releases (demand) for the products your company provides this year compared to this time last year?

Releasing more steel
Releasing the same amount of steel
Releasing less steel



Service Center Release History

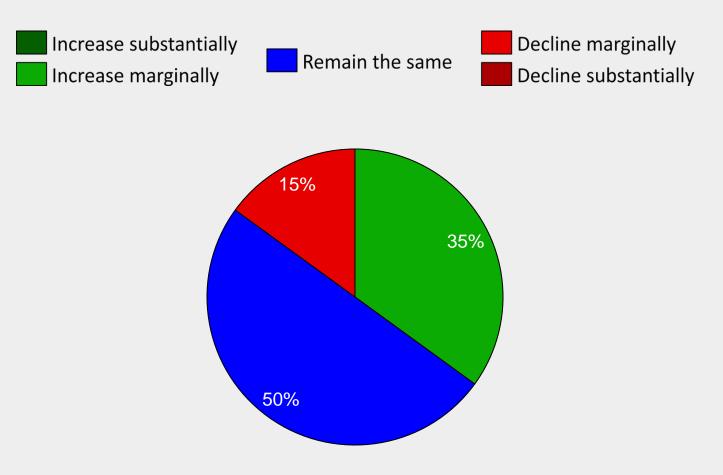
Service Centers- How do you see your customers releases (demand) for the products your company provides this year compared to this time last year?

Releasing more steel
 Releasing the same amount of steel
 Releasing less steel

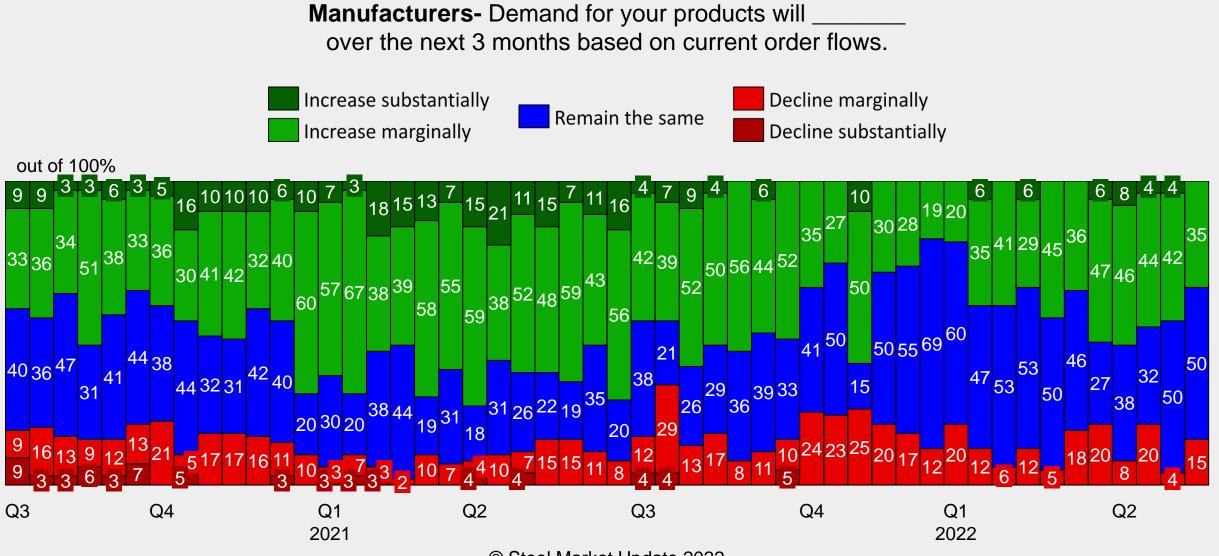


Manufacturer Demand

Manufacturers- Demand for your products will ______ over the next 3 months based on current order flows.

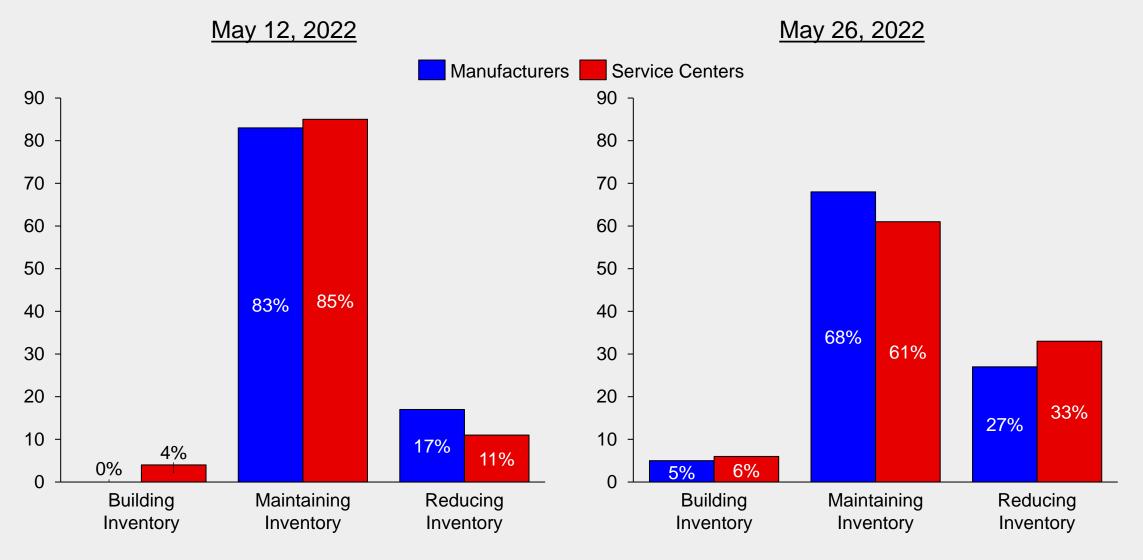


Manufacturer Demand History

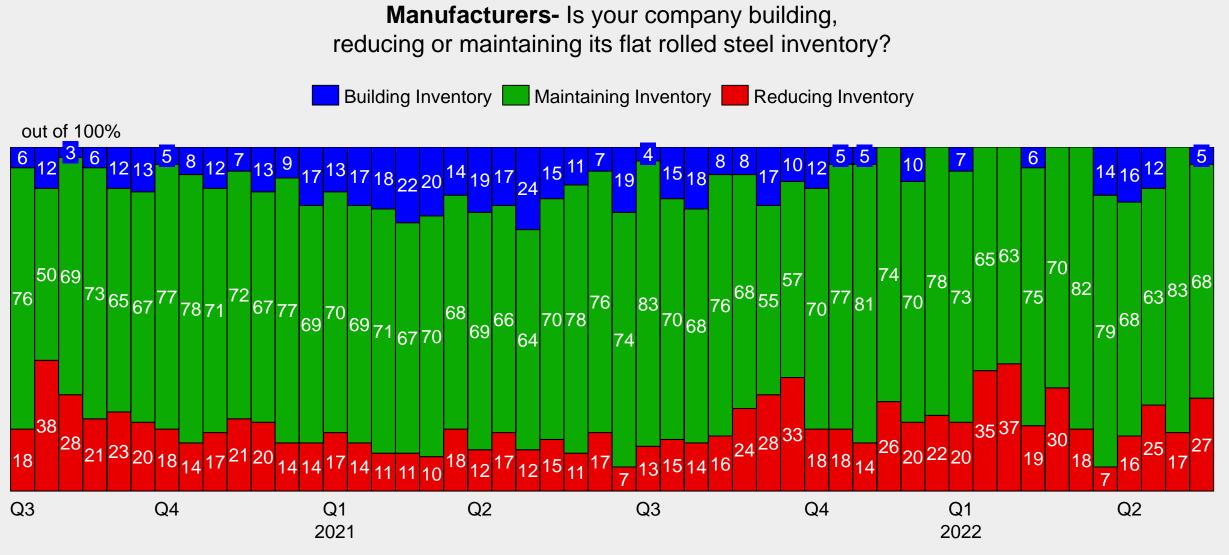


Manufacturer and Service Center Inventory Buying Patterns

STEEL MARKET UPDATE



Manufacturer Inventory Buying History



© Steel Market Update 2022

STEEL MARKET UPDATE

Service Center Inventory Buying History

Service Centers- Is your company building, reducing or maintaining its flat rolled steel inventory? Building Inventory Maintaining Inventory Reducing Inventory out of 100% 5 6 12 13 15 10 23 17 15 12 18242631 17₂₁1917 21 8 21 21 34 29 58 52 57 <mark>5</mark>4 44⁵³53₅₁₄₄6062 6 70 72 63 70 76 68 86 85 86 67 ⁸² 88 77 65 79 82 ⁸⁸ 73 ^{85 84} 78 83 83 94 76₇₃₈₁8 64 81 80 73⁶⁴59 58 64 44 42 41 39 ⁴² 35 35 4248 40 43 26 29 2019²⁷ 26 15 15 9 9 7 6 Q3 Q4 Q1 Q2 Q3 Q4 Q1 Q2 2021 2022

© Steel Market Update 2022

STEEL MARKET UPDATE

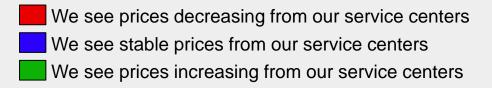
Service Center Inventories

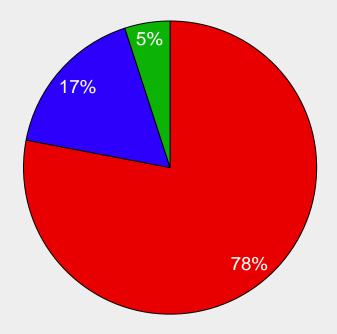
Service Centers- Does your company need to build back inventories or are you comfortable with the levels you are holding on your floor?



Manufacturer's View of Service Center Selling Prices

Manufacturers- Which comment do you feel is representative of service center pricing right now compared to two weeks ago?





© Steel Market Update 2022

STEEL MARKET UPDATE

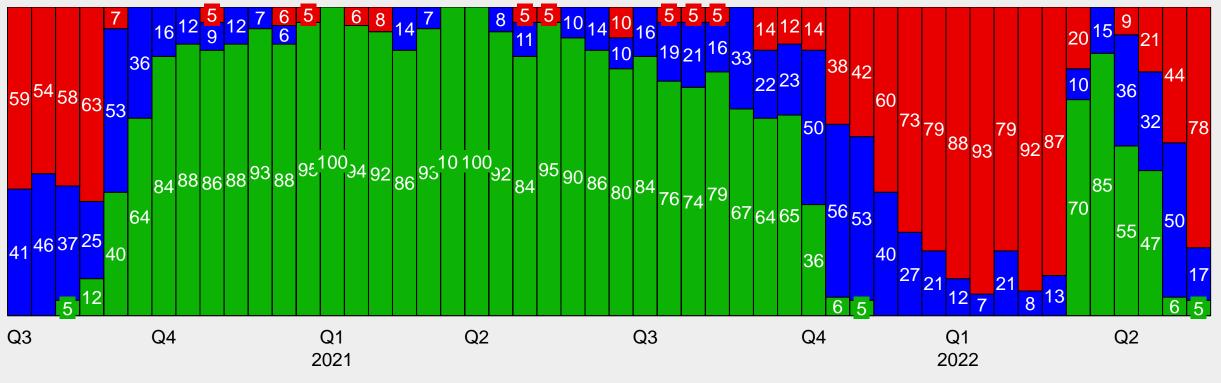
Manufacturer's View of Service Center Selling Prices History



Manufacturers- Which comment do you feel is representative of service center pricing right now compared to two weeks ago?

We see prices decreasing from our service centers
We see stable prices from our service centers
We see prices increasing from our service centers

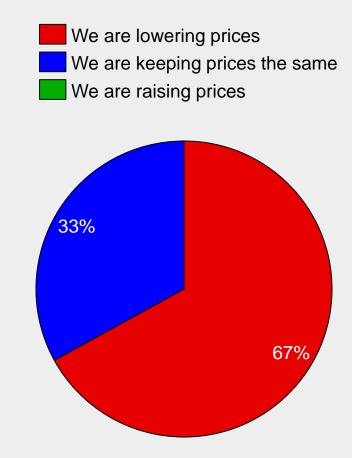




Service Center View of Selling Prices

STEEL MARKET UPDATE

Service Centers- Compared to two weeks ago, how is your company handling spot pricing to your customers at this time?



Service Center View of Selling Prices History

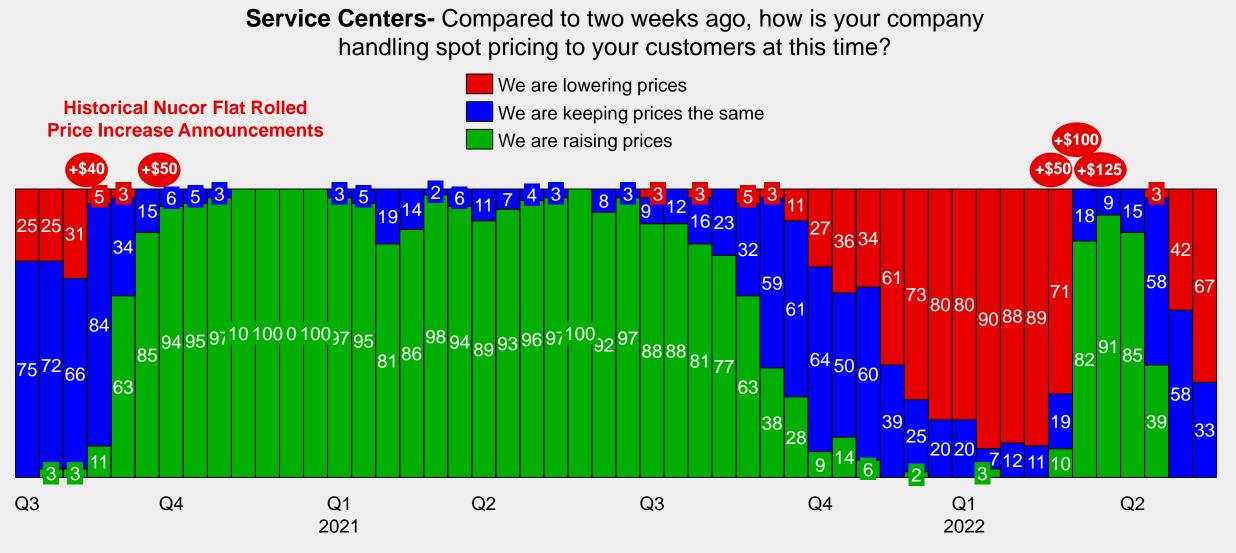
Service Centers- Compared to two weeks ago, how is your company handling spot pricing to your customers at this time? We are lowering prices We are keeping prices the same We are raising prices out of 100% 6 5 6 15 19 18 25 25 31 1623 27 36 34 34 32 42 61 59 58 67 738080 61 90 88 89 85 94 95 9710 10 10 100_{97 95} 84 9⁸94₈₉939697100 888888177 82 91 81 86 64 50 60 85 75⁷²66 63 63 58 39 38 19 39 33 25 28 2020Q2 Q3 Q4 Q1 Q3 Q4 Q1 Q2 2021 2022

© Steel Market Update 2022

STEEL MARKET UPDATE

Service Center View of Selling Prices History

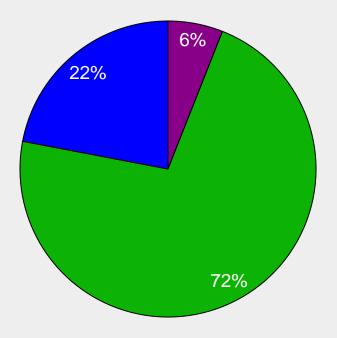
STEEL MARKET UPDATE



Service Centers on Manufacturer Orders

Service Centers- Are your manufacturing customers increasing orders, keeping them the same or reducing orders at this time?

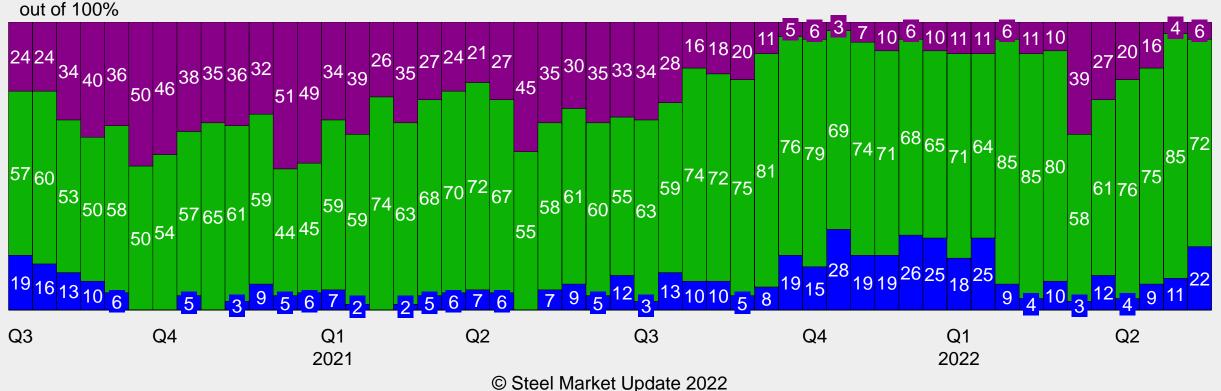
Our manufacturing customers are increasing orders
Our manufacturing customers are maintaining their orders
Our manufacturing customers are reducing their orders



Service Centers on Manufacturer Orders History

Service Centers- Are your manufacturing customers increasing orders, keeping them the same or reducing orders at this time?

- Our manufacturing customers are increasing orders
- Our manufacturing customers are maintaining their orders
- Our manufacturing customers are reducing their orders

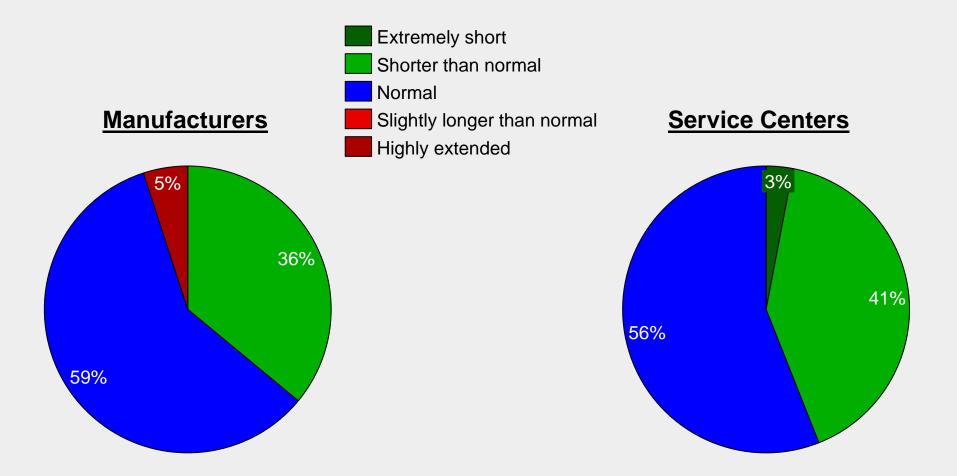


STEEL MARKET UPDATE

Mill Lead Times



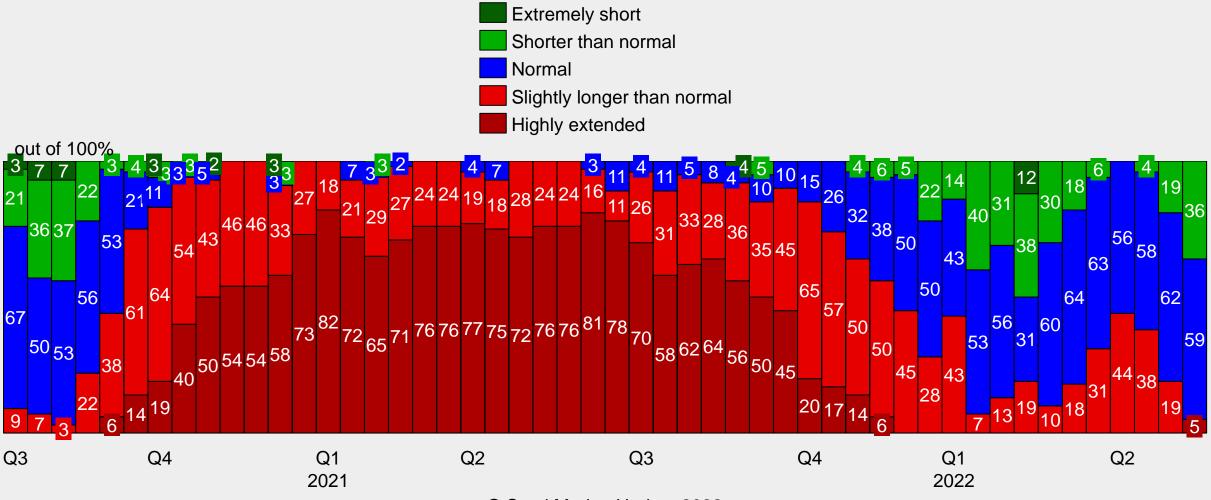
How would you describe domestic mill lead times for new orders placed right now?



Mill Lead Times History

STEEL MARKET UPDATE

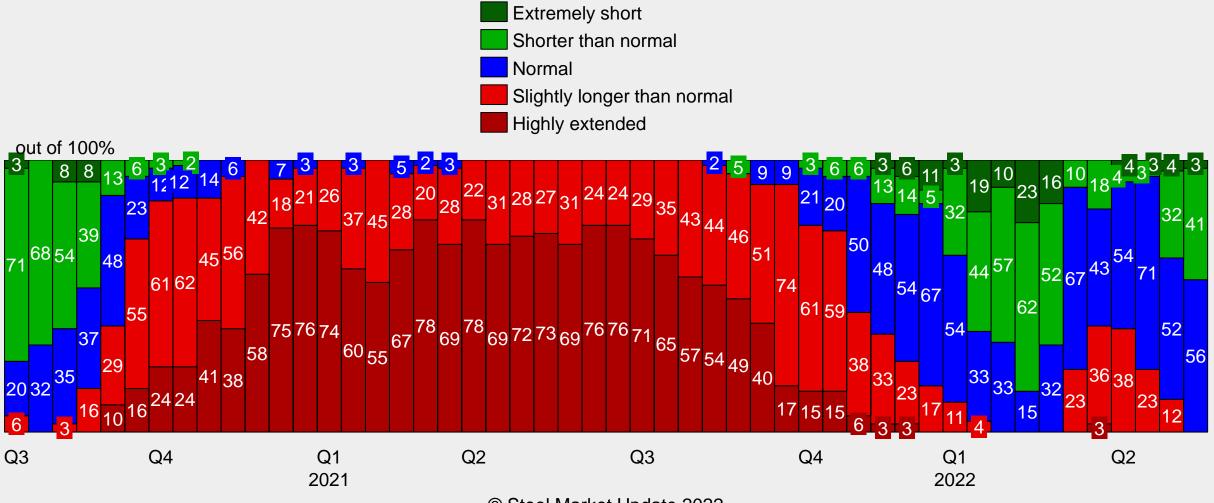
Manufacturers- How would you describe domestic mill lead times for new orders placed right now?



Mill Lead Times History

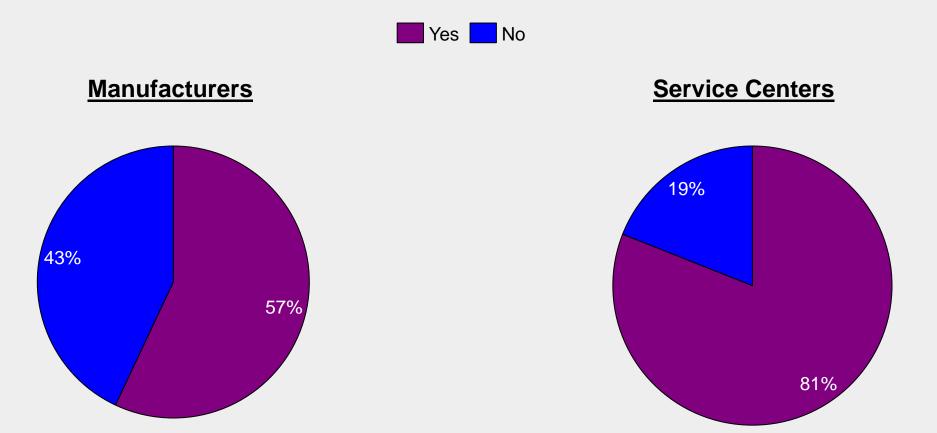
STEEL MARKET UPDATE

Service Centers- How would you describe domestic mill lead times for new orders placed right now?





Does your company buy foreign steel?



© Steel Market Update 2022

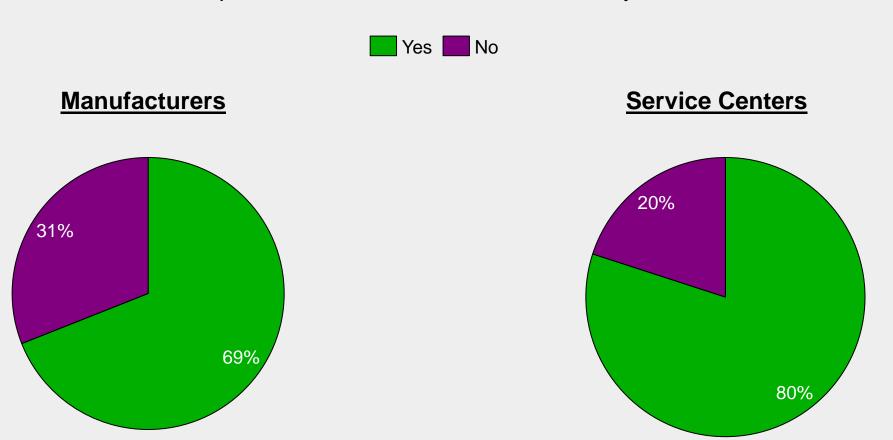
STEEL MARKET UPDATE

part of the CRU Group

Foreign Steel Competitive?

STEEL MARKET UPDATE

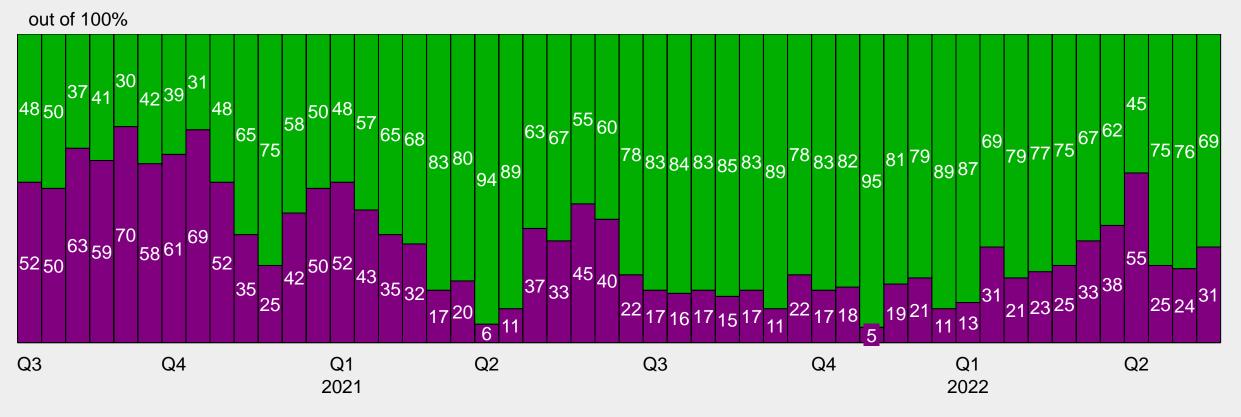
Are your foreign steel suppliers quoting you competitive prices for new orders for future delivery?



Foreign Steel Competitiveness History

Manufacturers- Are your foreign steel suppliers quoting you competitive prices for new orders for future delivery?

Yes 📃 No



© Steel Market Update 2022

STEEL MARKET UPDATE

part of the 🕅 Group

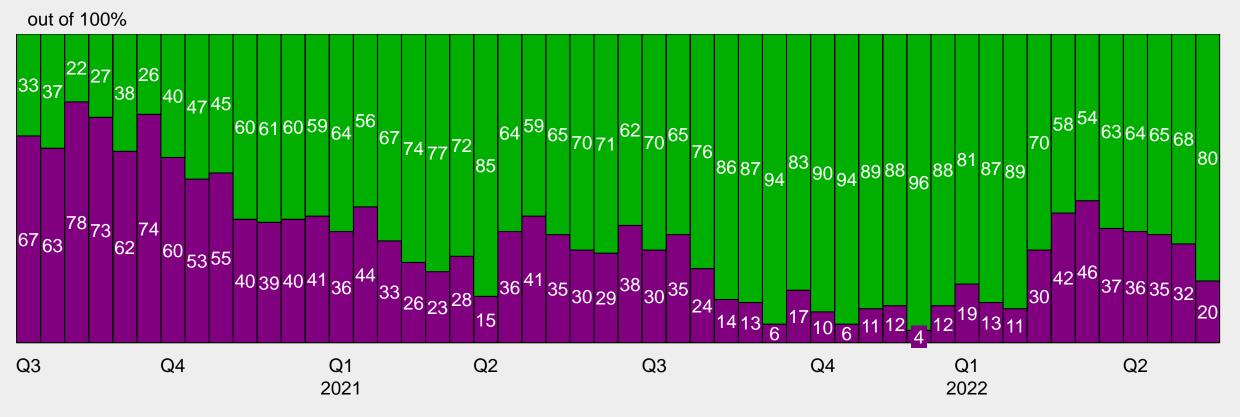
Foreign Steel Competitiveness History

part of the CRU Group

STEEL MARKET UPDATE

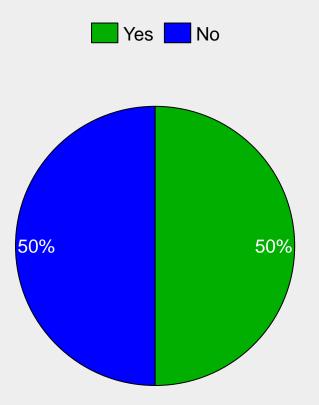
Service Centers- Are your foreign steel suppliers quoting you competitive prices for new orders for future delivery?





New Foreign Steel Orders

Manufacturers- Are you buying new orders of foreign steel for future delivery?



New Foreign Steel Orders History

Manufacturers- Are you buying new orders of foreign steel for future delivery?

Yes

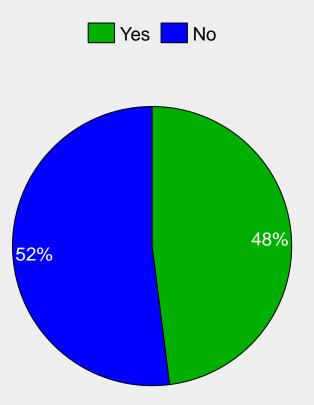
No

out of 100% 26 36 35 34 ²⁸ ⁵⁰64⁵⁵44⁴¹45₄₈ 37 43 40 41 40 42 44 50 5050 59 58 58 55 57 7063 58 62 62 81 ⁷⁵ 79 ⁷³ 75 ⁶⁷ 71 64 76<mark>72</mark>70 70 73 84 89 76 ⁷⁴64 65 66 ⁷² 45^{56 59} 55 52 63 57 60 59 <u>58 56</u> 60 50 50 50 41 42 42 45 43 30 37 42 136₂₉ 19²⁵21²⁷25³³29 38 38 36 36 <mark>24</mark> 28 30 30 27 Q3 Q4 Q2 Q4 Q1 Q2 Q1 Q3 2022 2021





Service Centers- Are you decreasing the percentage of foreign steel on your order book?

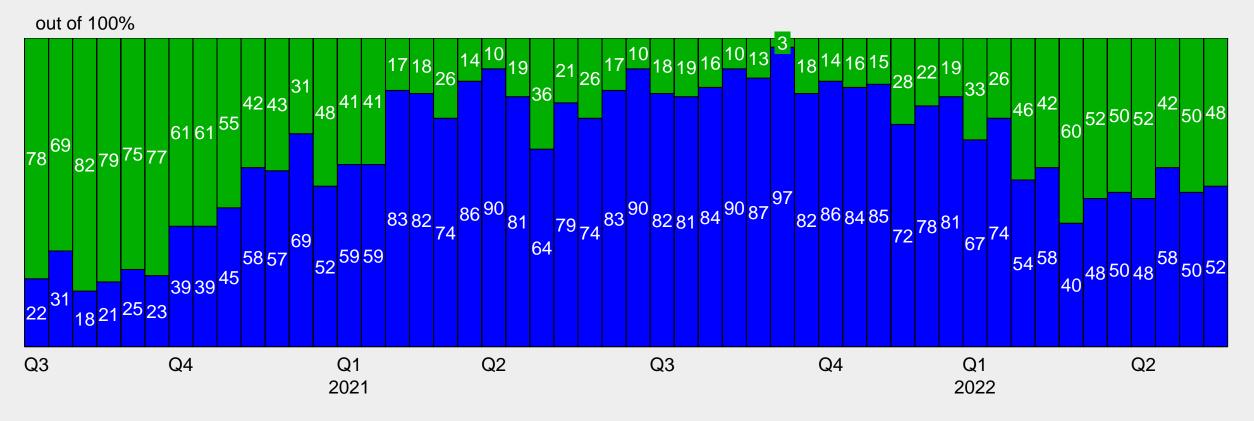


Foreign Steel Order History

STEEL MARKET UPDATE

Service Centers- Are you decreasing the percentage of foreign steel on your order book?

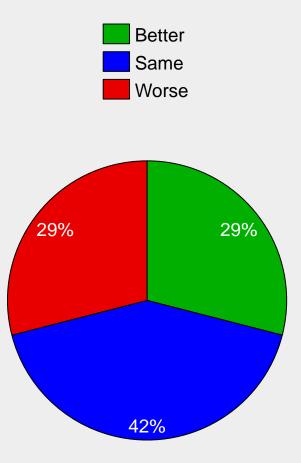








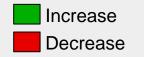
The current order book at your mill is better or worse than last month?

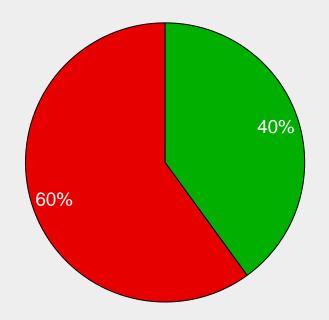


Trading Companies



Are you seeing an increase or decrease in orders from your North American buyers?







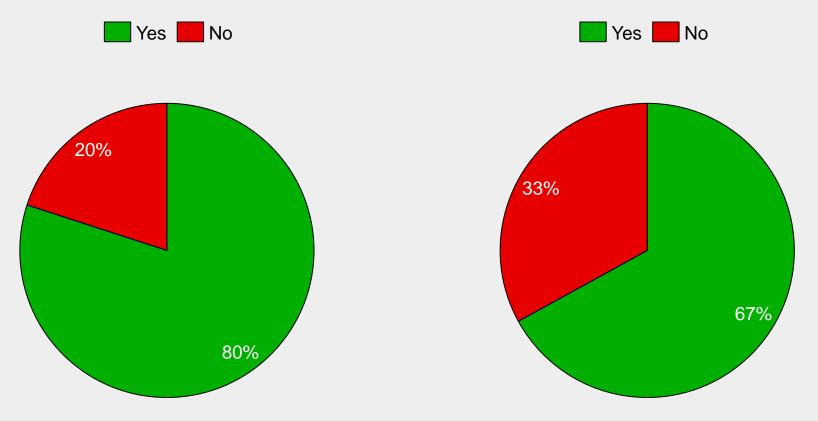


Are foreign products attractive to U.S. buyers?



Are you able to offer hot rolled pricing that is attractive to buyers right now?

Are you able to offer plate pricing that is attractive to buyers right now?



Trading Companies on Coated


Are your galvanized prices competitive enough right now to get orders (including duties)?

Yes

No

Are your Galvalume prices competitive enough right now to get orders (including duties)?









If you have any questions regarding the information presented here, please contact us at <u>info@SteelMarketUpdate.com</u>.

If you would like a copy of this presentation, please send an email to the above email address with your request.

We always appreciate referrals- tell your friends, suppliers,

and customers to sign up for a free trial at <u>SteelMarketUpdate.com</u>.

Look for our next survey the week of June 6, 2022

Don't just read our data, see your company's experience reflected in it. Contact Brett@SteelMarketUpdate.com for participation information



When you need answers... www.SteelMarketUpdate.com

If you would like to participate in our survey, please contact Brett Linton at <u>Brett@SteelMarketUpdate.com</u>