
# STEEL MARKET UPDATE

#### part of the 🕅 Group

#### SMU Flat Rolled Market Trends Analysis Responses from our September 17, 2018 Market Survey

#### John Packard – Steel Market Update



 31 years actively selling flat rolled steel – 40+ years in the steel business.

**STEEL MARKET** 

part of the 🕅 Group

- Newsletter developed for active buyers & sellers of flat rolled steel.
- Prices Momentum Trends Analysis – with a guarantee.
- For more information visit <u>www.SteelMarketUpdate.com</u>.

#### SMU Flat Rolled Market Trends Analysis



Steel 101 Workshop, Severstal Dearborn 2012

Our goal is to provide quality information to the flat rolled steel industry.

**STEEL MARKET** 

part of the 🕅 Group

We invite over 650 companies to participate in our surveys.

Normal response rate is 100-150 individuals on any one survey.

All responses are kept confidential and are never attributed to the individual or company responding.

#### Steel 101: Introduction to Steelmaking & Market Fundamentals




Instructors: John Packard, Steve Painter, Charles McDaniels, Mario Briccetti, & Roger Walburn We have both classroom & on-site (mill) instruction during our 2 day workshop. For more information <u>visit our website here</u>.



Steel 101 Workshop, Severstal Dearborn 2012

#### Next Steel 101 Workshop December 11-12, 2018





Steel 101 Workshop, NLMK Indiana 2015

Our next Steel 101 workshop will be held in **Toledo, Ohio** on **December 11-12, 2018**. Our class will tour the North Star BlueScope Steel mill.

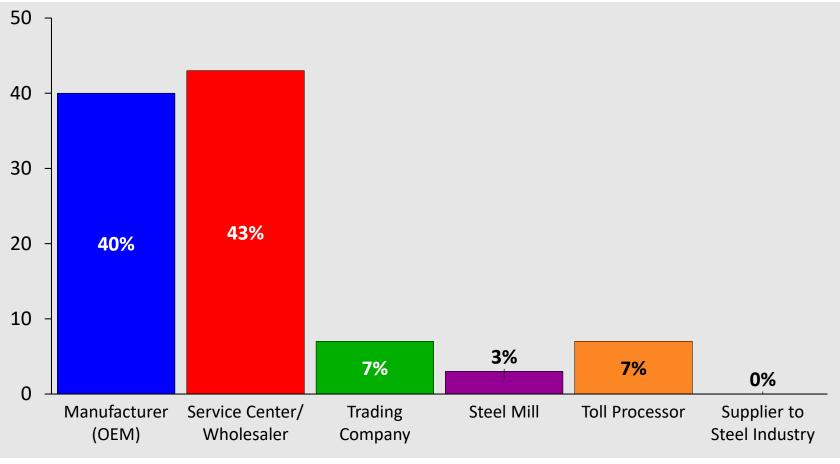
If you would like more information about any of our workshops, you may visit

<u>SteelMarketUpdate.com/Events</u>, call our office at 800-432-3475, or e-mail our team at <u>info@SteelMarketUpdate.com</u>.

### **Survey Participants**



Our survey is by invitation only- Over 650 companies, mostly in the manufacturing or distribution industries, are asked to participate. Here are the percentages of participation in this week's survey by market sector.

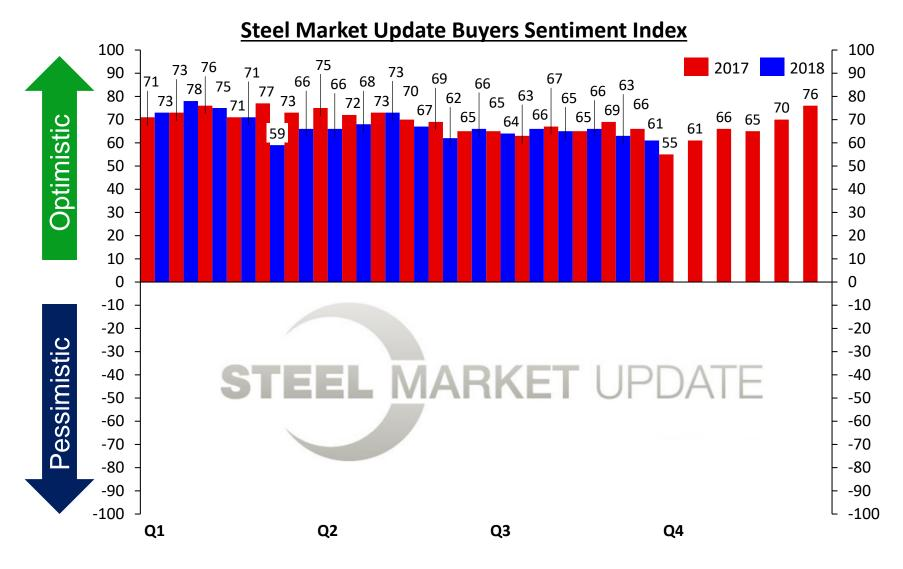


© Steel Market Update 2018

### SMU Buyers Sentiment Index

Down 2 points to +61

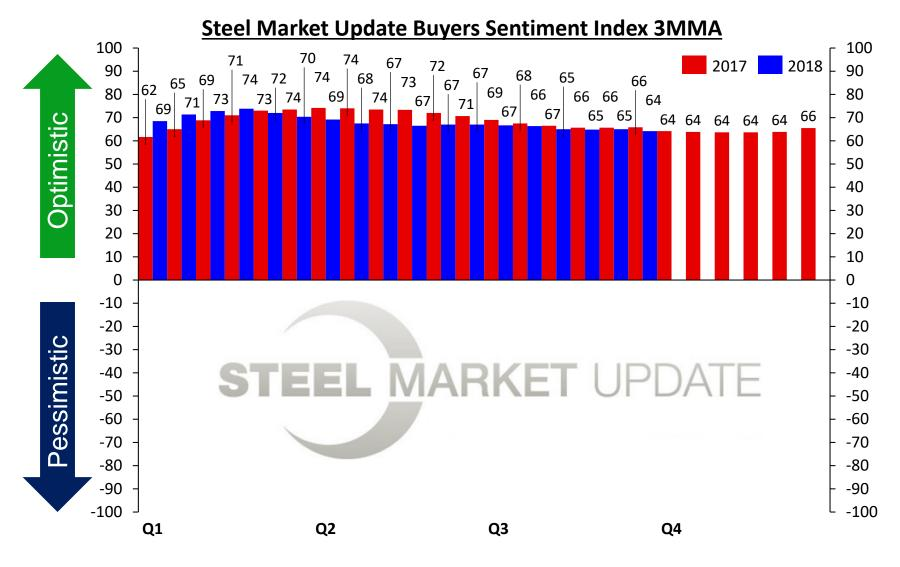




## SMU Buyers Sentiment Index

#### Three Month Moving Average at +64.17

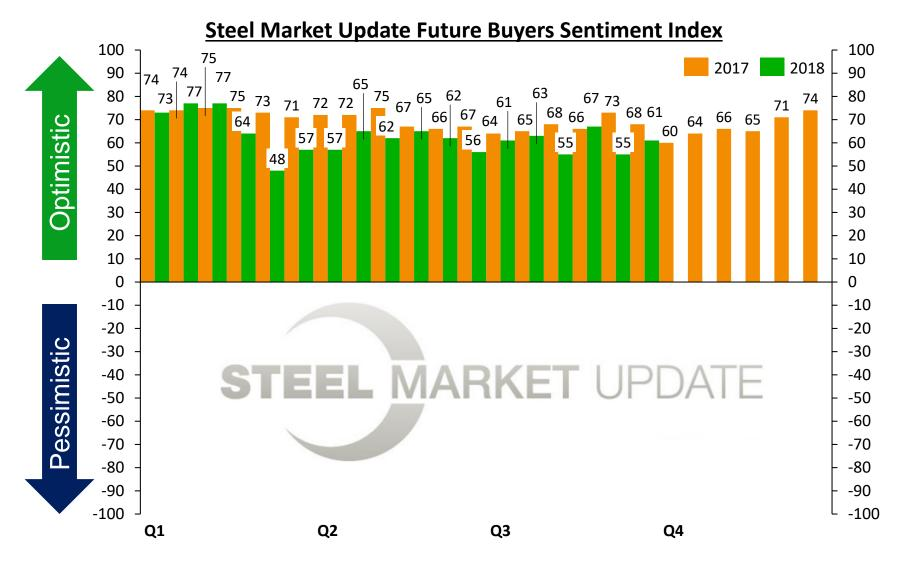




#### SMU Future Buyers Sentiment Index

Up 6 points to +61

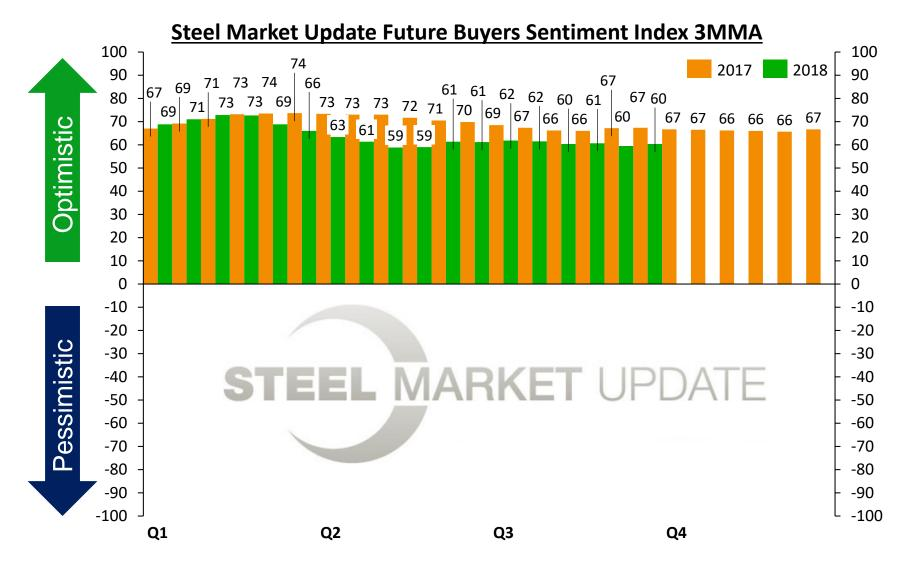
STEEL MARKET UPDATE



#### **SMU Future Buyers Sentiment Index**

Three Month Moving Average at +60.33

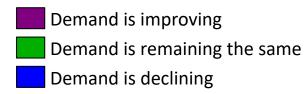


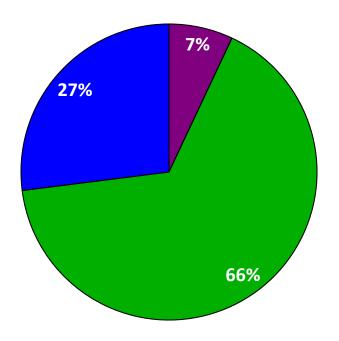


### **Overall Demand**



Are you seeing demand for your products improving, remaining the same or declining?



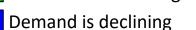


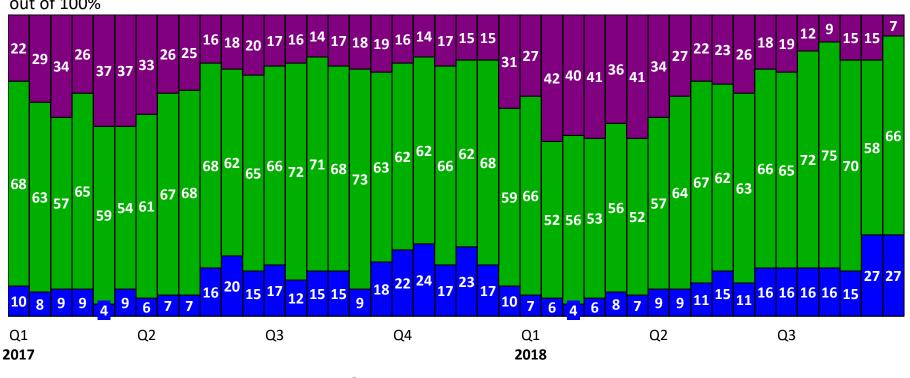
### **Overall Demand History**



Are you seeing demand for your products improving, remaining the same or declining?

> Demand is improving Demand is remaining the same





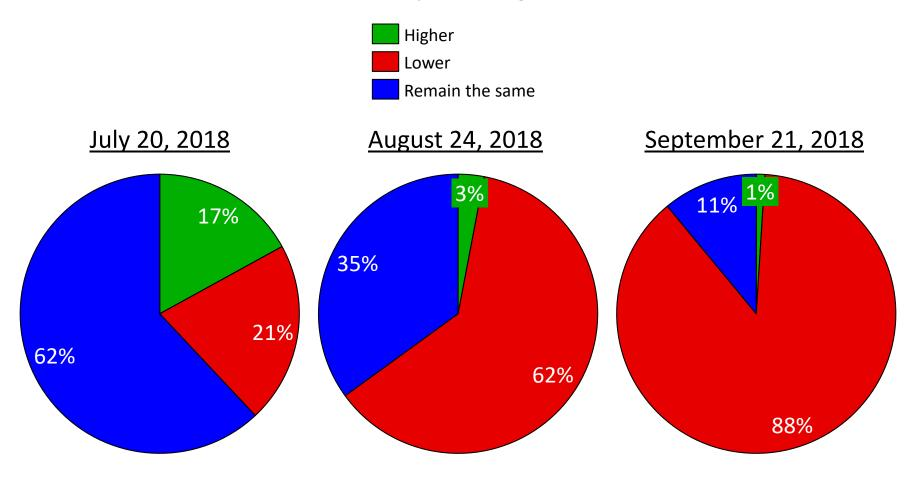
© Steel Market Update 2018

out of 100%

### **Price Expectations**



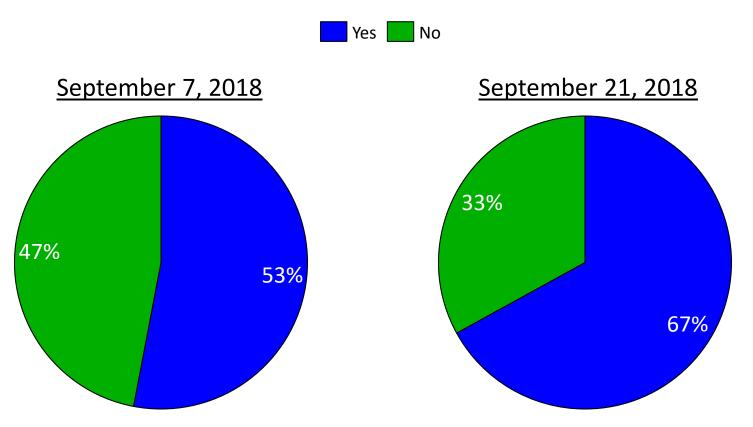
What direction do you expect steel mill spot flat rolled steel prices to go from here?



### **Inventory Reductions**



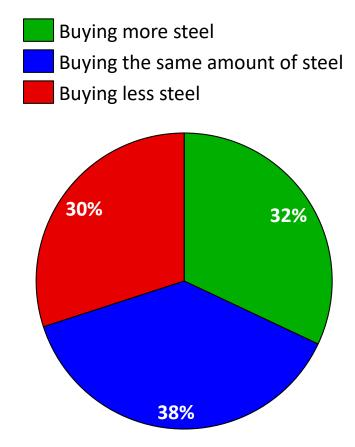
Are you reducing your inventories in expectation of lower spot prices over the next few months?



### Manufacturer Purchases



Manufacturers- Compared to this time last year – is your company buying more, less or the same amount of flat rolled steel as one year ago?



### **History of Manufacturer Purchases**

out of 100%

Manufacturers- Compared to this time last year – is your company buying more, less or the same amount of flat rolled steel as one year ago?

Buying more steel
 Buying the same amount of steel
 Buying less steel

15 20 26 30 15 17 30 <sup>24</sup> 34 30 22 24 24 <sup>20</sup> 25 <sup>20</sup> 20 28 24 24 33 29 30 34 33 29 30 30 32 31 32 45 43 38 35 37 39 38 43 48 49 54 55 55 45 56 47 46 56 50 31 50 57 55 45 44 50 42 52 43 55 43 38 37 44 49 52 <sub>53</sub> 43 34 47 55 51 41 58 53 36 40 30 54 <sub>53</sub> 40 39 29 30 30 <sup>35</sup> 29 <sub>27</sub> 30 <sub>25</sub> 23 <sub>21</sub> 38 38 25 <sup>29</sup> 24 <sup>30</sup> 27 21 22 27 28 26 30 28 30 21 22 21 23 17 <u>16</u> 19 <u>1</u>7 19 17 21 15 13 12 9 8 Q1 Q2 Q3 Q2 Q4 Q1 Q3 2017 2018

© Steel Market Update 2018

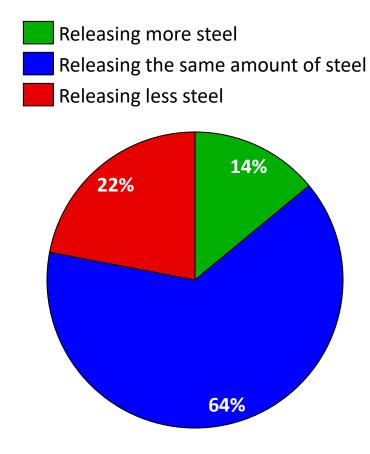
**STEEL** MARKET

part of the 🕅 Group

### Service Center Releases



**Service Centers-** How do you see your customers releases (demand) for the products your company provides this year compared to this time last year?

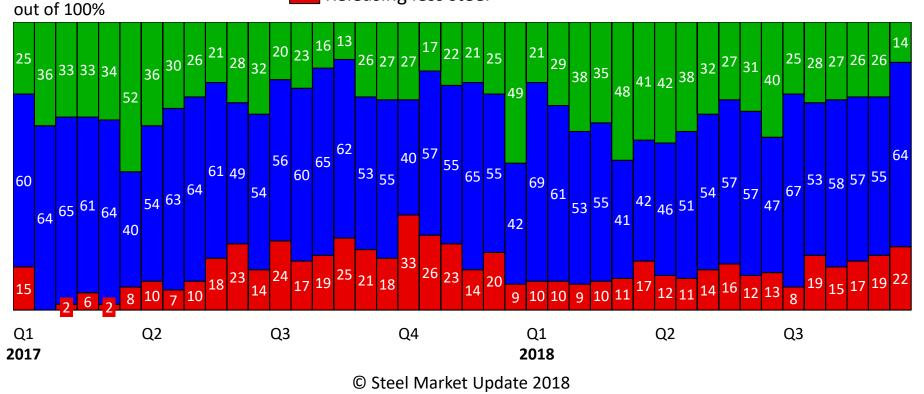


### Service Center Release History



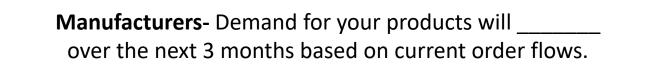
**Service Centers-** How do you see your customers releases (demand) for the products your company provides this year compared to this time last year?

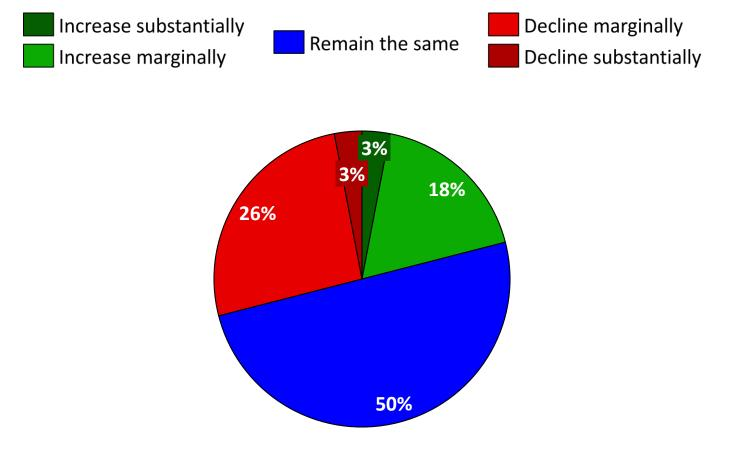
- Releasing more steel
  - Releasing the same amount of steel
- Releasing less steel



### Manufacturer Demand

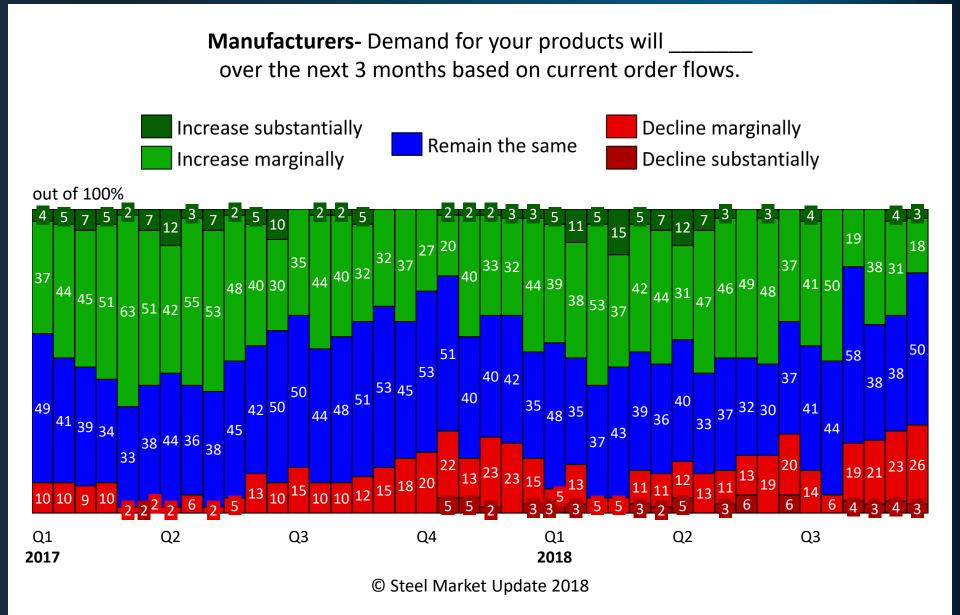
STEEL MARKET UPDATE





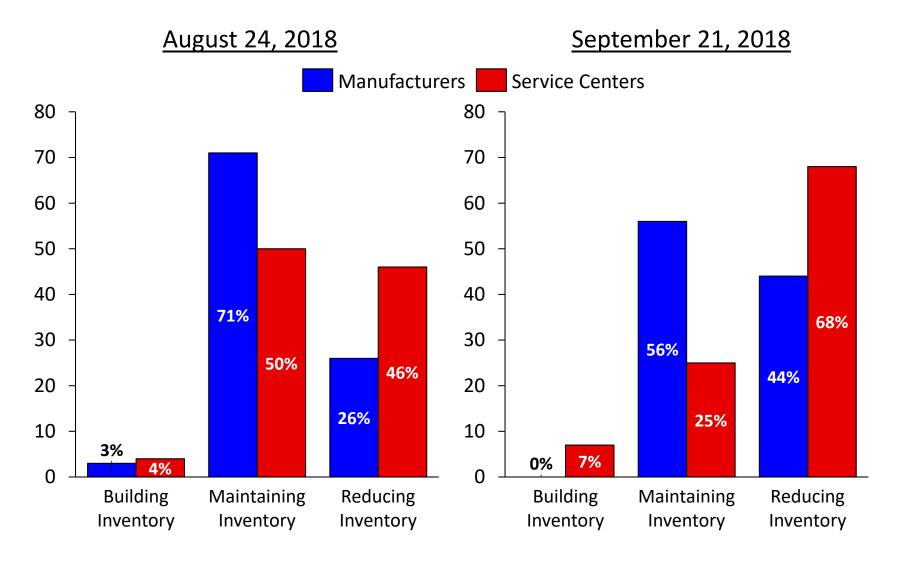
### Manufacturer Demand History

STEEL MARKET UPDATE



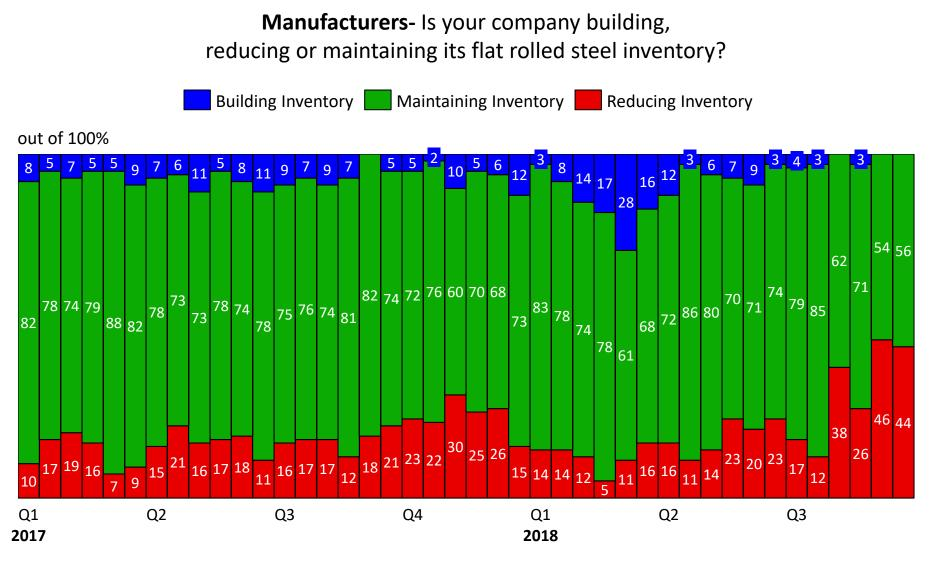
Manufacturer and Service Center Inventory Buying Patterns





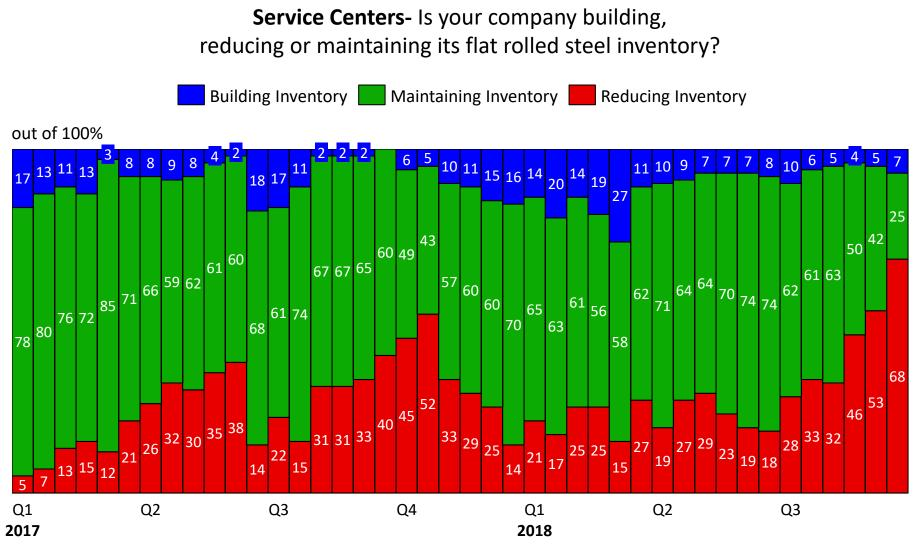
#### Manufacturer Inventory Buying History





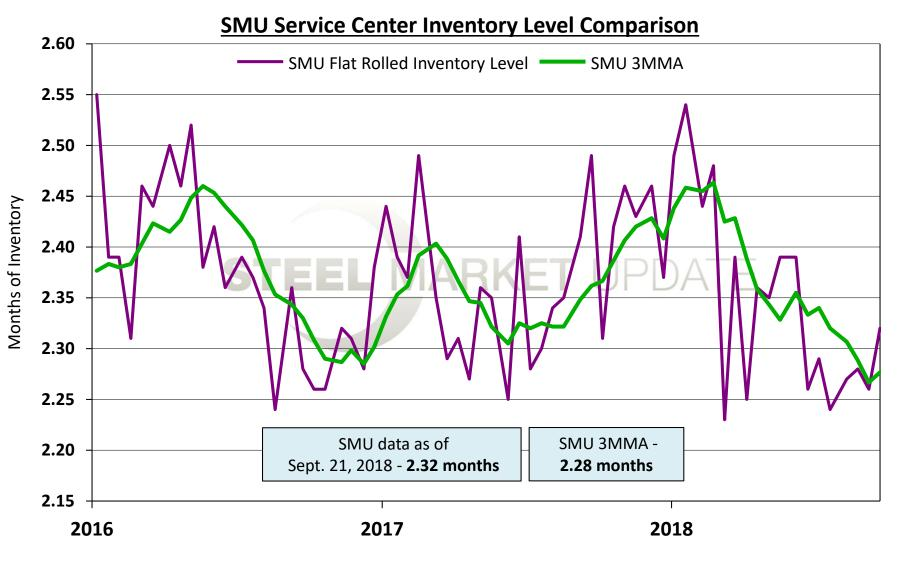
#### Service Center Inventory Buying History





#### Service Center Months on Hand



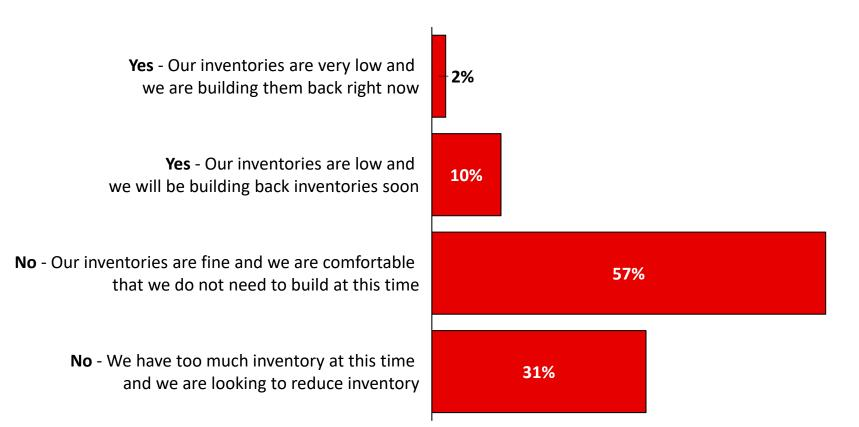


© Steel Market Update 2018

#### Service Center Inventories



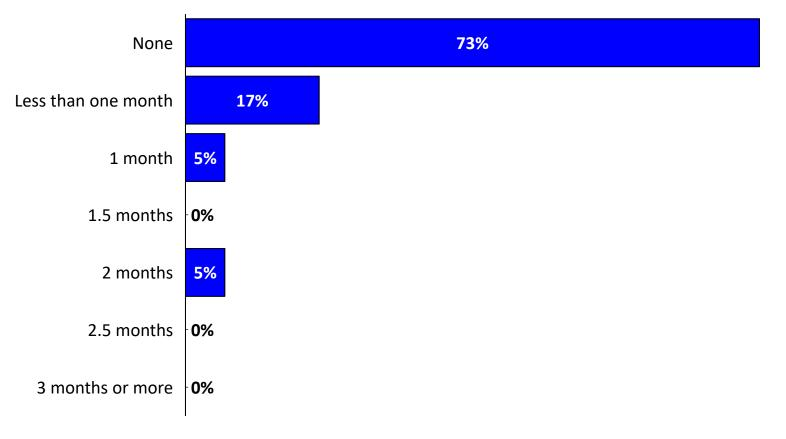
**Service Centers-** Does your company need to build back inventories or are you comfortable with the levels you are holding on your floor?



#### **Service Center Inventories**



Service Centers- How many months of inventory do you have "off the books" in roll & hold and other arrangements where the steel is on the floor and available should you need it?

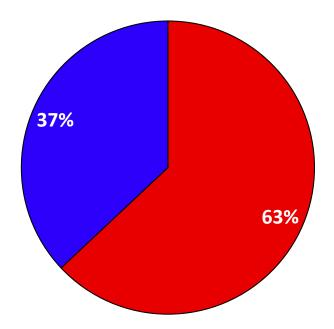


#### Manufacturer's View of Service Center Selling Prices



**Manufacturers-** Which comment do you feel is representative of service center pricing right now compared to two weeks ago?

We are seeing prices decreasing from our service centers
We are seeing prices stable from our service centers
We are seeing prices rising from our service centers



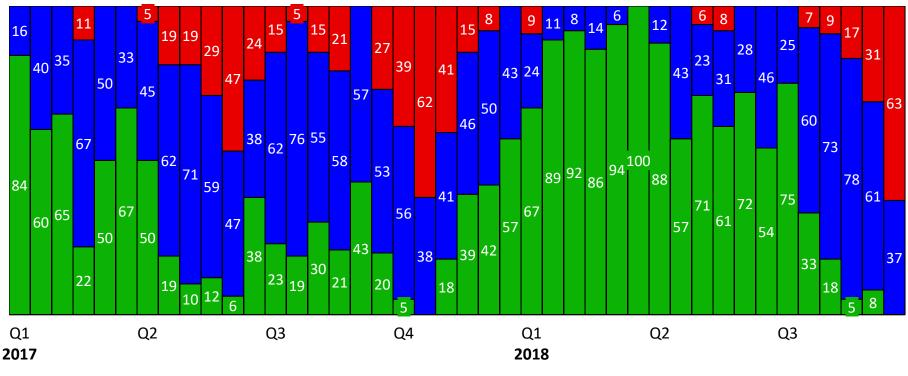
#### Manufacturer's View of Service Center Selling Prices History



**Manufacturers-** Which comment do you feel is representative of service center pricing right now compared to two weeks ago?

- We are seeing prices decreasing from our service centers
- We are seeing prices stable from our service centers
- We are seeing prices rising from our service centers



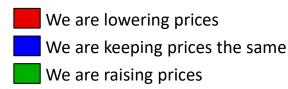


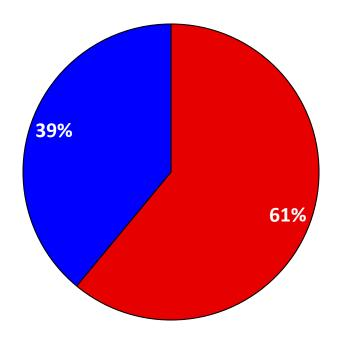
© Steel Market Update 2018

#### **Service Center View of Selling Prices**

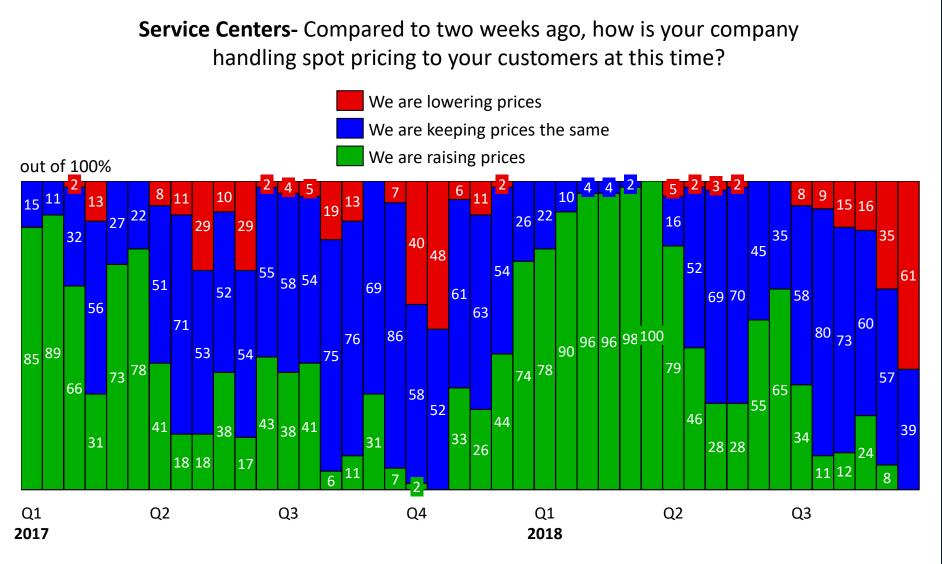


Service Centers- Compared to two weeks ago, how is your company handling spot pricing to your customers at this time?



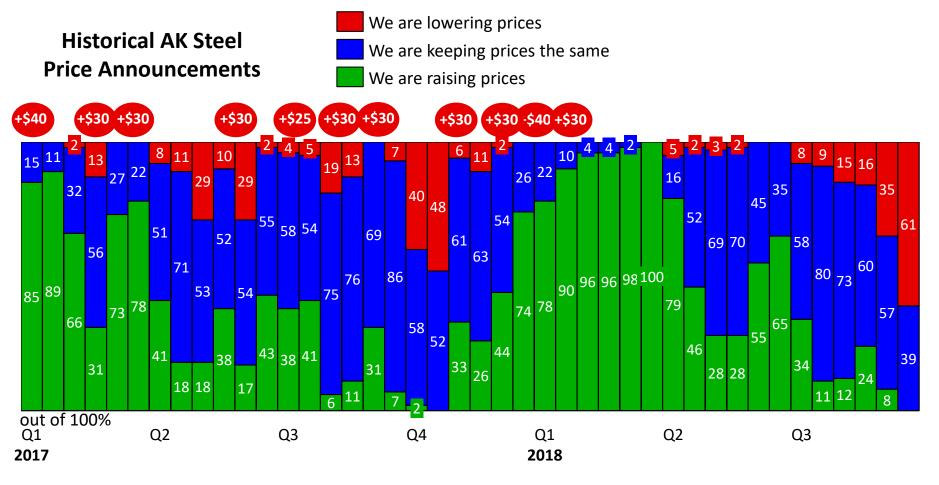


#### Service Center View of Selling Prices History STEEL MARKET UPDATE



#### Service Center View of Selling Prices History STEEL MARKET UPDATE

Service Centers- Compared to two weeks ago, how is your company handling spot pricing to your customers at this time?



### **Passing Along Higher Prices**



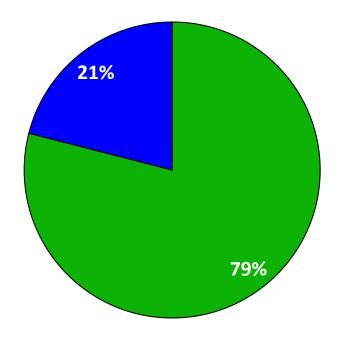
76%

Service Centers- Are you having any difficulties in passing along the new higher prices to your customers? No Yes July 6, 2018 <u>August 24, 2018</u> September 21, 2018 24% 29% 34% 66% 71%

### Service Centers on Manufacturer Orders STEEL MARKET UPDATE

Service Centers- Are your manufacturing customers increasing orders, keeping them the same or reducing orders at this time?

Our manufacturing customers are increasing orders Our manufacturing customers are maintaining their orders Our manufacturing customers are reducing their orders

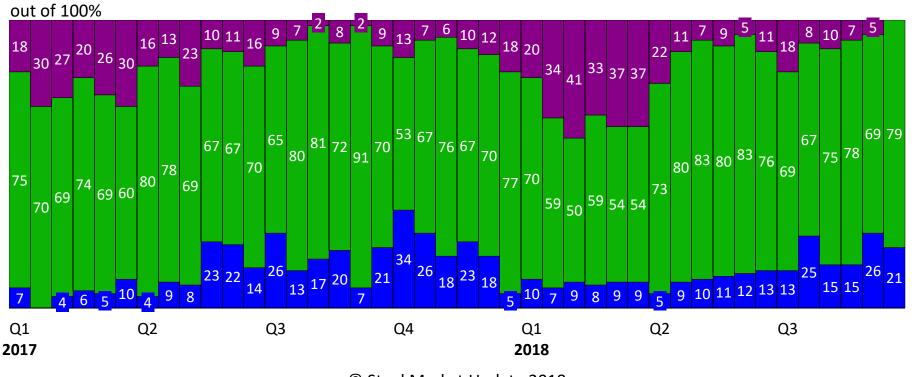


#### Service Centers on Manufacturer Orders History



Service Centers- Are your manufacturing customers increasing orders, keeping them the same or reducing orders at this time?

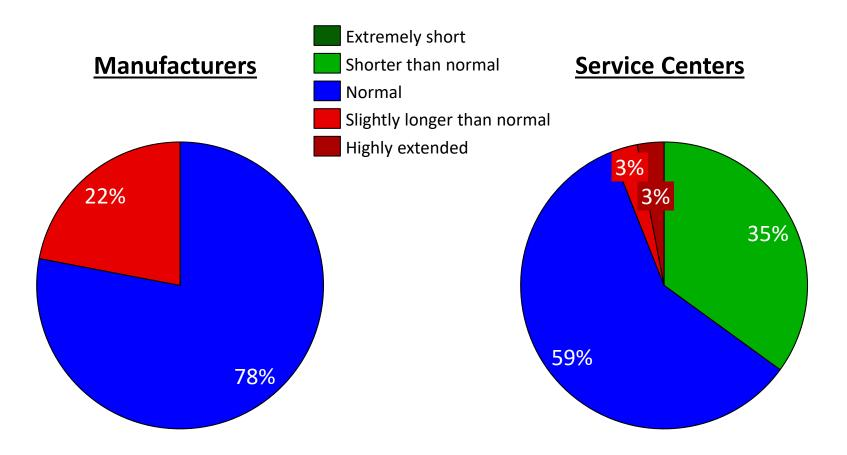
Our manufacturing customers are increasing orders
Our manufacturing customers are maintaining their orders
Our manufacturing customers are reducing their orders



### Mill Lead Times



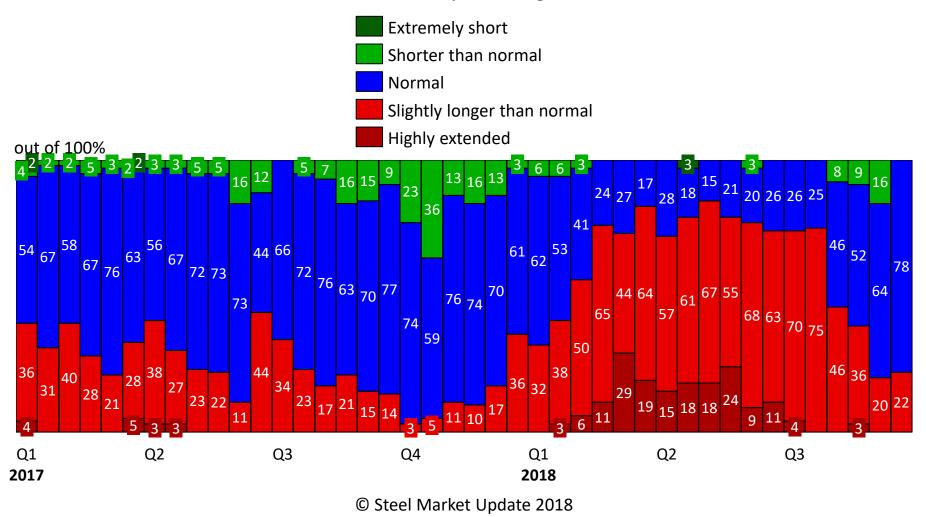
How would you describe domestic mill lead times for new orders placed right now?



### Mill Lead Times History



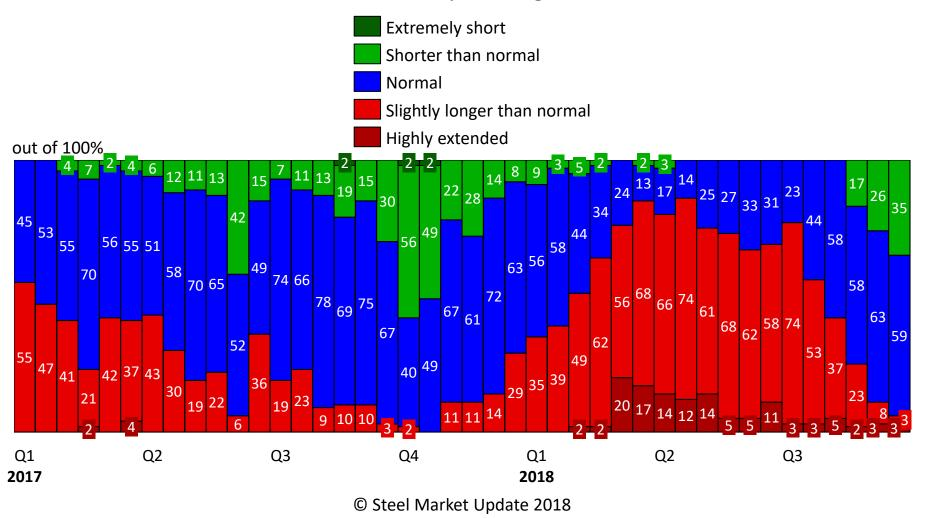
**Manufacturers-** How would you describe domestic mill lead times for new orders placed right now?



## Mill Lead Times History



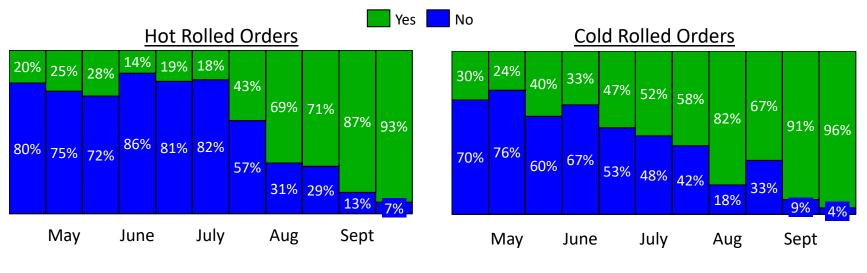
**Service Centers-** How would you describe domestic mill lead times for new orders placed right now?

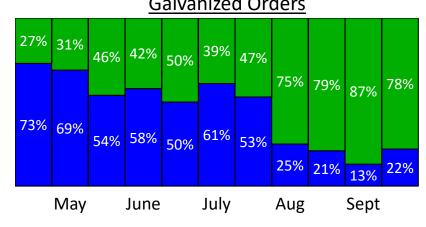


## Mill Negotiations

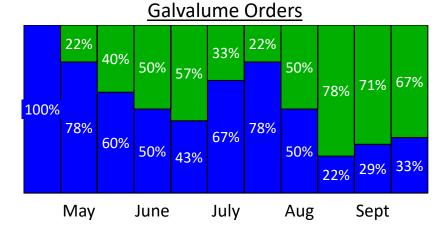
**STEEL MARKET UPDATE** part of the 🕅 Group

Are you finding the domestic mills are willing to negotiate pricing on brand new orders placed this week?





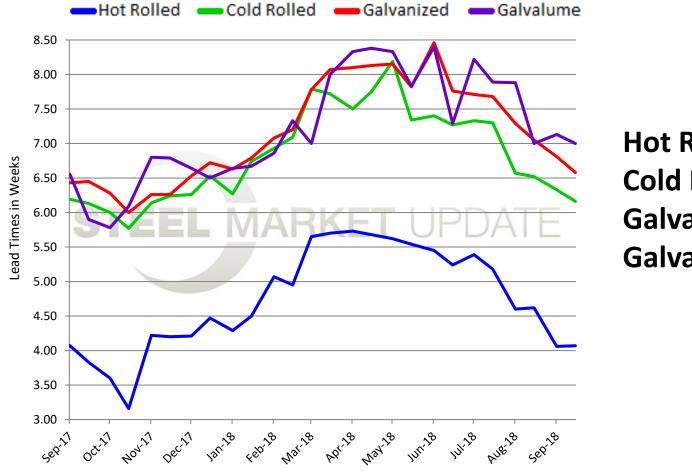




© Steel Market Update 2018

# Mill Lead Times





 Hot Rolled:
 4.07

 Cold Rolled:
 6.16

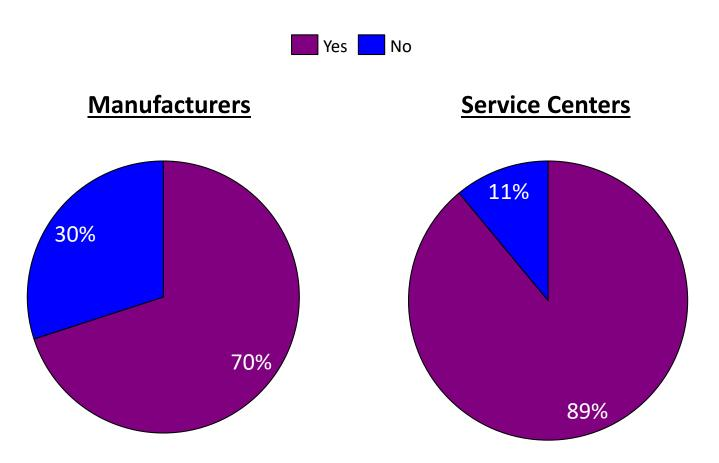
 Galvanized:
 6.58

 Galvalume:
 7.00





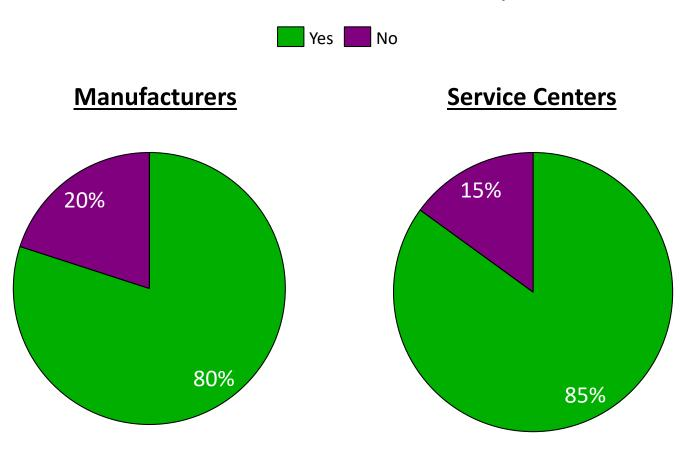








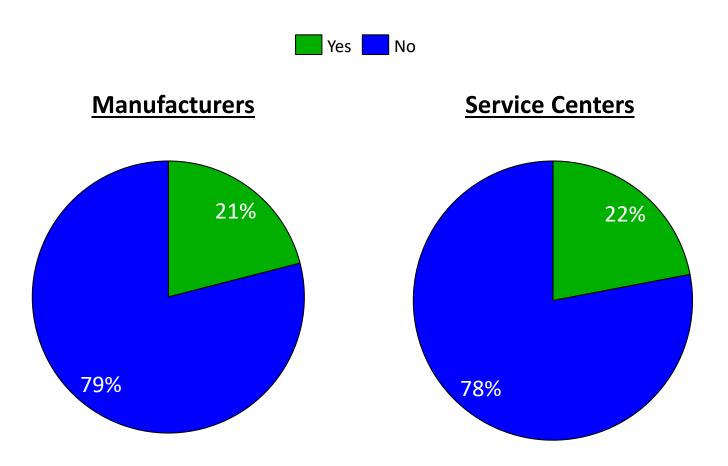
Are your foreign steel suppliers quoting you prices for new orders for future delivery?







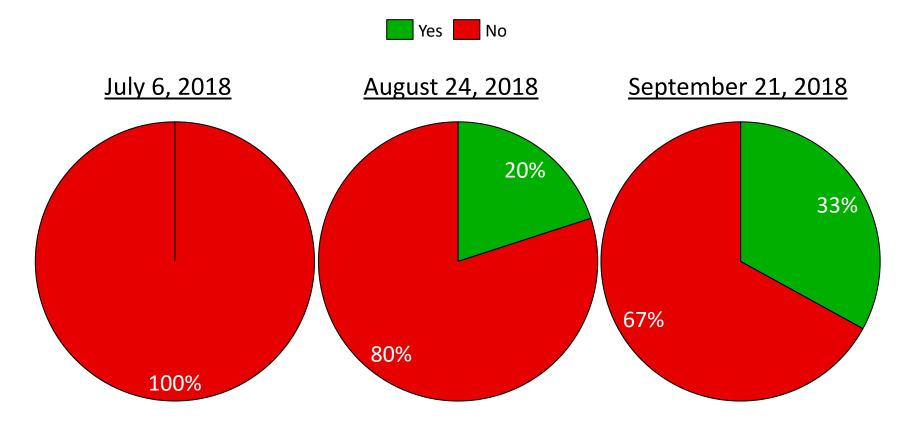
Are you moving foreign orders to the domestic steel mills?



#### **Trading Companies**

STEEL MARKET UPDATE

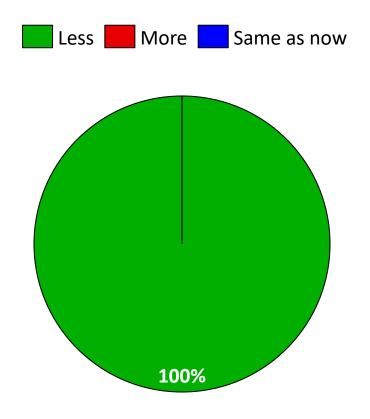
At this time, are you seeing an increase in requests for quotes from North American buyers for foreign steel?



#### **Trading Companies**



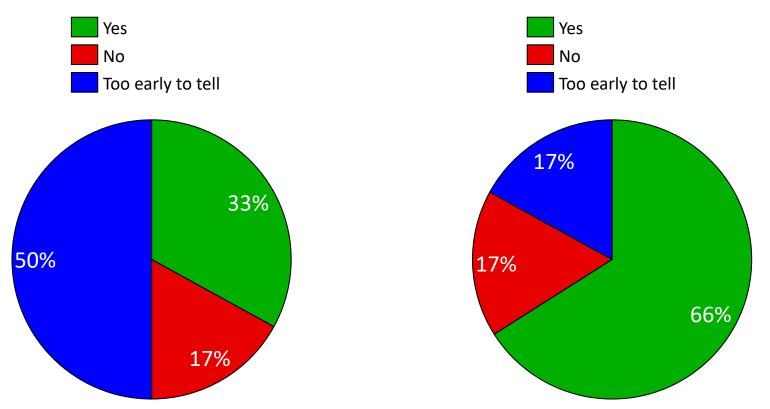
Based on your company's order flows do you believe there will be less foreign steel coming into the United States in late third and fourth quarter 2018?



#### **Trading Companies**

STEEL MARKET UPDATE

Will your galvanized prices be competitive enough to get new orders (including the new duties)? Will your Galvalume prices be competitive enough to get new orders (including the new duties)?



# Questions?




If you have any questions regarding the information presented here, please contact us at info@SteelMarketUpdate.com.

If you would like a copy of this presentation, please send an email to the above email address with your request.

We always appreciate referrals- tell your friends, suppliers, and customers to sign up for a free trial at <u>SteelMarketUpdate.com</u>.

### Look for Our Next Survey







#### When you need answers... www.SteelMarketUpdate.com